Issued Feb. 2017 • Index No. M/3.0

Constant-Speed Wire Feeder



# 70 Series

Quick Specs Heavy Industrial Applications Heavy manufacturing Metal fabrication Construction Light manufacturing

### Processes

MIG (GMAW) Flux-cored (FCAW) (gas- and self-shielded) Pulsed MIG (GMAW) with MPa Plus feeder and optional MPa power source Input Power 24 VAC, 10 A, 50/60 Hz Wire Diameter Capacity .023–5/64 in. (0.6–2.0 mm) Wire Feed Speed 50–780 ipm (1.3–19.8 m/min.) Net Weight Single feeder: 58 lb. (26 kg) Dual feeder: 87 lb. (39.5 kg)

Models: 74S: Standard, basic design 74D: Digital meters 74 MPa Plus: Digital, full-feature with push-pull capability



**10-foot, 14-pin interconnecting cord** for connecting to any Miller 14-pin power source.

**Trigger receptacle** oriented in a downward position to reduce potential damage.

**Trigger hold** reduces operator fatigue by allowing the operator to make long welds without having to energize the trigger continuously.

**Dual-wire feeders** allow two different wire types to be available on one feeder, avoiding downtime from changing spools and drive rolls.



For MPa Plus feeders only! XR-Aluma-Pro<sup>™</sup> Plus and XR<sup>™</sup>-Pistol Plus push-pull guns for aluminum. Comes in 15- and 25-foot lengths for extended reach with trouble-free, reliable feeding. Gun is available in either air- or water-cooled versions. Posifeed<sup>™</sup> wire drive assembly features

- **24 VDC** high-torque, permanent-magnet motor.
- Quick-change drive rolls.
- Quick-release, calibrated drive-roll pressure adjustment arm allows drive roll change without losing spring preload setting.
- Four sealed ball bearing all-gear-driven drive-roll carriers for smooth, positive and accurate wire feed with long uninterrupted service life.
- **Easy loading and threading of welding wire** without having to release the drive-roll pressure arm.
- Solid-state speed control and brake circuit eliminates the need for electrical/mechanical relays and increases service life.
- Uses Miller standard 1-5/8 inch (41 mm) diameter drive rolls.
- Quick-connect for all Miller guns.
- Covered drive rolls easy access, heavy-duty, molded composite cover over drive assembly.
- Floating positive drive systems provide trouble-free feeding on a variety of wires.



Wire feeder is warranted for three years, parts and labor.



Miller Electric Mfg. Co. An ITW Welding Company 1635 West Spencer Street P.O. Box 1079 Appleton, WI 54912-1079 USA Equipment Sales US and Canada

Phone: 866-931-9730 FAX: 800-637-2315 International Phone: 920-735-4554 International FAX: 920-735-4125





### 74S and 74D Wire Feeder Features



#### S models (basic 70 Series feeders)

- Wire speed control.
- Factory-set run-in control for improved arc starts.
- **24 VDC** high-torque, permanent-magnet motor.
- Quick-change drive rolls.
- Quick-release, drive-roll pressure adjustment arm allows drive roll change without losing spring preload setting.
- Solid-state speed control and brake circuit for increased service life.
- Floating positive drive systems provide trouble-free feeding on a variety of wires.

#### D models add the following features

- **Digital meters** for easy viewing of the wire feed speed and voltage.
- Remote voltage control allows operator to set voltage at the wire feeder without having to go back to the power source.
- Tachometer feedback to help keep wire feed speed accurate.

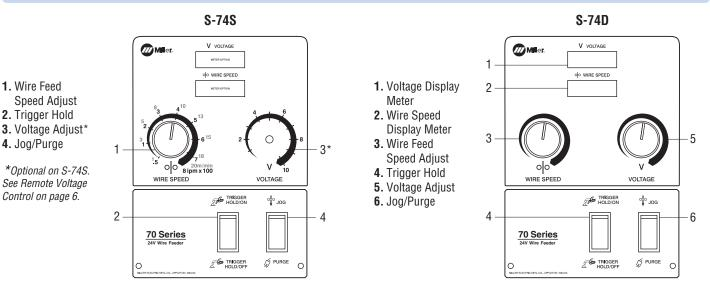
### 74S and 74D Specifications (Subject to change without notice.)

**CV DC** (Use with CV, DC power sources.)

Input Power	Wire Feed Speed	Wire Diameter Capacity*	Dimensions S-74 (Single Feeder)	D-74 (Dual Feeder)	Net Weight S-74 (Single)	D-74 (Dual)
24 VAC, 10 A, 50/60 Hz	50–780 ipm (1.3–19.8 m/min.) Optional high-speed motor: 90–1,440 ipm (2.3–36.6 m/min.)	.023-5/64 in. (0.6-2.0 mm)	H: 14 in. (356 mm) W: 12.5 in. (318 mm) D: 28 in. (711 mm)	H: 14 in. (356 mm) W: 21 in. (533 mm) D: 35 in. (889 mm)	58 lb. (26 kg)	87 lb. (39.5 kg)

\*When using 3/32–1/8 in. (2.4–3.2 mm) wires contact Miller Electric Mfg. Co. at 1-920-735-4505 for more information on low-speed options.

### **74S and 74D Control Panels**





## 74 MPa Plus Wire Feeder Features



#### MPa Plus models have the features of the S and D models and add the following

- **Four weld programs** allow the operators to store four independent welding parameters reducing welding setup time. (Four programs available per side on dual feeder.)
- Adjustable run-in control for improved arc starts.
- Adjustable weld sequence control gives operator complete control of the welding parameters: preflow, run-in, weld time, crater, burnback and postflow.
- Welding process range control locks parameters at a set percentage of welding parameters to ensure welding procedures and quality standards are maintained on the shop floor.
- **Dual schedule, trigger dual schedule and trigger program select** allows operator to switch welding parameters without readjusting machine, eliminating downtime and enhancing quality.
- Push-pull capability provides consistent, versatile and dependable aluminum wire feeding over greater distances.
- **Synergic pulsed MIG** operation with MPa power supplies. Provides communication between the power source, feeder and gun. As wire speed increases/decreases, the pulse parameters also increase/decrease to match the right amount of power needed.
- Trigger schedule select allows the operator to select the alternative schedule by guickly tapping the gun trigger when not welding. When optimized with MPa power sources the operator can also switch from MIG to pulsed MIG.
- Profile Pulse<sup>™</sup> provides TIG appearance with MIG simplicity and productivity. Achieve "stacked dime" weld bead appearance without back-stepping. Profile Pulse frequency can be changed to increase or decrease the spacing between the ripple pattern to achieve the desired weld appearance.



■ Accu-Mate<sup>™</sup> properly seats the power pin for best feeding performance and prevents Accu-Mate grooved MIG guns from sliding in the casting.

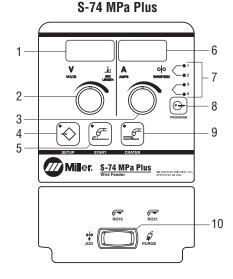
### 74 MPa Plus Specifications (Subject to change without notice.)



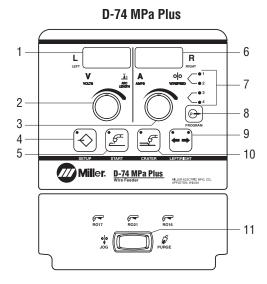
Input Power	Wire Feed Speed	Wire Diameter Capacity*	Dimensions S-74 MPa Plus (Single Feeder)	D-74 MPa Plus (Dual Feeder)	Net Weight S-74 MPa Plus (Single Feeder)	D-74 MPa Plus (Dual Feeder)
24 VAC, 10 A, 50/60 Hz	50–780 ipm (1.3–19.8 m/min.)	.023–5/64 in. (0.6–2.0 mm) .035–1/16 in. (0.9–1.6 mm) aluminum	H: 14 in. (356 mm) W: 12.5 in. (318 mm) D: 28 in. (711 mm)	H: 14 in. (356 mm) W: 21 in. (533 mm) D: 35 in. (889 mm)	58 lb. (26 kg)	87 lb. (39.5 kg)

\*Wire kit 230708 is required to run 1/16 in. (1.6 mm) aluminum wire on XR-Aluma-Pro™ Plus guns and XR™-Pistol Plus guns.

### **74 MPa Plus Control Panels**




- 1. Voltage/Arc Length Display Meter
- 2. Voltage/Arc Length Adjust
- 3. Amperage/Wire Speed Adjust
- 4. Setup Button
- 5. Start Button
- 6. Amperage/Wire Speed Display Meter
- 7. Program Indicators
- 8. Program Button
- 9. Left/Right Select Button\*
- **10.** Crater Button
- **11.** Jog/Purge
- \*D-74 MPa Plus only



# **70 Series Control Box, Cables and Wire Drive Motor Assemblies**

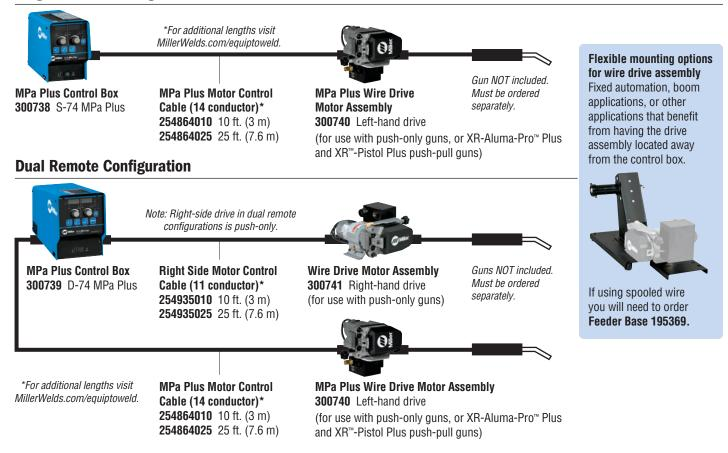
### **Single Remote Configuration**



**254935025** 25 ft. (7.6 m) **300904** Left-hand drive

### **70 Series MPa Plus Control Box, Cables and Wire Drive Motor Assemblies**

### **Single Remote Configuration**



/// Miler.

# **Power Source Compatibility for MPa Plus Wire Feeders**

Power Source	Pulse Capable	Synergic Pulsed MIG	System Communication Enhanced Arc Control	Electronic Inductance/ SharpArc®	Compatibility
Invision <sup>™</sup> 352 and 450 MPa	Yes	Yes	Yes	Yes	Best
XMT <sup>®</sup> 350 and 450 MPa	Yes	Yes	Yes	Yes	Best
AlumaPower <sup>™</sup> 350 and 450 MPa	Yes (Aluminum only)	Yes (Aluminum only)	Yes	Yes	Best
XMT <sup>®</sup> 350 and 450 CC/CV	Yes (with Optima)	No	No	Yes	Better
XMT <sup>®</sup> 304 CC/CV	Yes (with Optima)	No	No	Yes	Better
Invision <sup>™</sup> 456P	Yes (with Optima)	No	No	Yes	Better
Invision <sup>™</sup> 456MP	Yes	No	No	Yes	Better
Invision <sup>™</sup> 354P	Yes (with Optima)	No	No	Yes	Better
Invision <sup>™</sup> 354MP	Yes	No	No	Yes	Better
Deltaweld <sup>®</sup> Series (after KF790532)	No	No	No	No	Good
Dimension™ 650	No	No	No	No	Good
Dimension <sup>™</sup> Series <i>(after KE614131)</i>	No	No	No	No	Good

Note: Power sources not included in this list are not recommended. For specific information, please contact your local Miller® distributor.

### Drive Roll Kits and Guides (Order from Miller Service Parts.)

Select drive roll kits from chart below according to type and wire size being used. Drive roll kits include four drive rolls, necessary guides and feature an anti-wear sleeve for inlet guide.

Wire Size	"V" groove for hard wire	"U" groove for soft wire or soft-shelled cored wires	"V" knurled for hard-shelled cored wires	"U" cogged for extremely soft wire or soft-shelled cored wires (i.e., hard facing types)	"U" groove for aluminum wires contains nylon guides
.035 in. (0.9 mm)	151026	—	151052	—	265255
.040 in. (1.0 mm)	161190	—	—	—	—
.045 in. (1.1/1.2 mm)	151027	151037*	151053	151070	265256*
.052 in. (1.3/1.4 mm)	151028	—	151054	—	
1/16 in. (1.6 mm)	151029	151039	151055	151072	265257
.068/.072 in. (1.8 mm)	_	—	151056	—	_
5/64 in. (2.0 mm)	_	—	151057	—	—
3/32 in. (2.4 mm)	—	151041	151058	—	—

\*Accommodates .045- and .047-inch (3/64-inch) wire.

### Nylon Wire Guides for Feeding Aluminum Wire

Wire Size	Inlet Guide	Intermediate Guide
.035 in. (0.9 mm)	221912	242417
.047 in. (1.2 mm)	221912	205936
1/16 in. (1.6 mm)	221912	205937

Note: "U" groove drive rolls are recommended when feeding aluminum wire.

### **Wire Guides**

Wire Size	Inlet Guide	Intermediate Guide
.023040 in. (0.6-1.0 mm)	221030	149518
.045052 in. (1.1-1.4 mm)	221030	149519
1/16-5/64 in. (1.6-2.0 mm)	221030	149520
3/32-7/64 in. (2.4-2.8 mm)	229919	149521



# **Genuine Miller<sup>®</sup> Options and Accessories**

#### **Remote Voltage Control**

**194988** Field. Non-digital for S-74S **194991** Field. Non-digital for D-74S



# Industrial MIG 4/0 Kit with Dinse Connectors 300405

For use with XMT<sup>®</sup> 304 and 350, and Invision<sup>™</sup> 350 MPa and 352 MPa power sources. This useful pulse-ready MIG kit can be purchased separately. Includes flowmeter regulator with 10-foot (3 m) gas hose, 10-foot (3 m) 4/0 feeder weld cable with Dinse-style connector on one end and a lug on the other, 15-foot (4.6 m) work cable with Dinse-style connector on one end and 600-amp C-clamp on the other.



### Industrial MIG 4/0 Kit 300390

For use with Invision<sup>™</sup> 450 MPa, XMT<sup>®</sup> 450 CC/CV and MPa, CP-302, Deltaweld<sup>®</sup> and Dimension<sup>™</sup> power sources. Includes flowmeter regulator with 10-foot (3 m) gas hose, 10-foot (3 m) 4/0 feeder weld cable with lugs, and 15-foot (4.6 m) work cable with 600-amp C-clamp.



### Carrying Cart 056301

A utility cart for the wire feeder and other miscellaneous welding supplies. Cart is 34 inches high x 30 inches wide x 17 inches deep (864 x 762 x 432 mm). Lower tray height: 9 inches (228 mm). Shipped disassembled.



**Feeder Cart 142382** A low-profile, creeper cart which allows the operator to easily move the feeder around the work area. Shipped disassembled.

### Turntable Assembly 146236

Allows rotation of the feeder as operator changes work positions. This reduces strain and bending on gun cable.

### Hanging Bail (Electrically Isolated) 058435

Used for suspending feeder over work area.



### Wire Straightener

**141580** For .035–.045 inch (0.9–1.1 mm) diameter wire.

**141581** For 1/16–1/8 inch (1.6–3.2 mm) diameter wire.

Helps reduce the cast in wire to improve wire feeding performance and increase the service life of the gun liner and contact tip.



### **Spool Covers**

**057607** For S-74 and left side of D-74 models **090389** For right side of D-74 models For 12-inch (305 mm) spool. *Note: Spool covers cannot be installed if the wire drive assembly is in a rotated position.* 

### Spool Adapter 047141

For use with 14-pound (6.4 kg) spool of Lincoln self-shielding wire.



**Wire Reel Assembly 108008** For 60-pound (27 kg) coil of wire.



### **Reel Covers**

**195412** For S-74 and left side of D-74 models **091668** For right side of D-74 models For 60-pound (27 kg) coil. Helps to protect the welding wire from dust and other contaminants. *Note: Reel covers cannot be installed if the wire drive assembly is in a rotated position.* 

### Extension Cables\*

**247831025** 25 ft. (7.6 m) **247831050** 50 ft. (15.2 m) **247831080** 80 ft. (24.4 m)

Eleven conductors to support contactor control and remote voltage control on all Miller electronic CV 14-pin power sources. Additional functions supported when using the MPa power sources include synergic pulsed MIG, and remote process select and side select capabilities.

\*For additional lengths visit MillerWelds.com/equiptoweld.



### Genuine Miller<sup>®</sup> Accessories (Continued)



#### Swingarc<sup>™</sup> Boom-Mounted Wire Feeders

Swingarc boom-mounted semiautomatic wire feeders bring an extra dimension of flexibility and efficiency to high-production wire welding stations. You get an effective solution that maximizes output, especially when dealing with large weldments and hard-to-reach places. See literature M/13.11.

### For MPa Plus Wire Feeders only



### XR-Aluma-Pro™ Plus Gun

**300000001** 15 ft. (4.6 m), air-cooled **300001001** 25 ft. (7.6 m), air-cooled **300004001** 25 ft. (7.6 m), water-cooled This easy-to-use and easy-to-maintain gooseneck-style MIG gun is designed for push-pull wire feed systems. Available in air- or water-cooled versions. Gun design allows for better access into tight spots.



#### XR<sup>™</sup>-Pistol Plus Guns

**300753** 15 ft. (4.6 m), air-cooled **300754** 25 ft. (7.6 m), air-cooled **300755** 35 ft. (10.6 m), air-cooled **300757** 25 ft. (7.6 m), water-cooled This easy-to-use and easy-to-maintain pistol-grip MIG gun is designed for push-pull wire feed systems. Available in air- or watercooled versions.

#### 1/16-inch (1.6 mm) Wire Kit 230708

Specially designed for 1/16-inch wire. Includes idler roll, head tube liner and inlet guide. Required when running 1/16-inch wires. Not included with standard XR-Aluma-Pro Plus or XR-Pistol Plus guns.

# Hardwire Liner Kit for Steel and Stainless 198377

For 15-, 25-, or 35-foot (4.6, 7.6 or 10.6 m) guns. Kit consists of gun head tube liner and feed cable liner. Recommend using .030–.045 inch mild steel or stainless steel electrode wire (.052- and 1/16-inch wire not recommended).

#### **Phosphorous Bronze Liner (Optional)**

**233999** Long head tube (air or water) **233998** Short head tube (air only)

**Steel Liner (Optional) 242191** Short head tube (air only)



Equipment and Options	Stock No.	Description	Qty.	Price
Single-Wire Feeders (includes one 15 ft. (4.6 n	n) Bernard BTB Gun 40	IO A and drive rolls)		
S-74S	951196 951197 300616002	With standard motor With high-speed motor With <b>CE</b> , Euro, standard motor		
S-74D	951198 951199 300617003	With standard motor With high-speed motor With <b>CE</b> , Euro, standard motor		
<b>5-74 MPa Plus</b> Order XR-Aluma-Pro Plus or XR-Pistol Plus and U-groove drive rolls separately)	951291	With standard motor, optimized for MPa power sources with push-pull capability		
Dual-Wire Feeders (includes two 15 ft. (4.6 m)	Bernard BTB Gun 400	A and drive rolls)		
D-74\$	951203	With standard motor		
D-74D	951204 951205 300620002	With standard motor With high-speed motor With <b>CE</b> , Euro, standard motor		
<b>D-74 MPa Plus</b> (Order XR-Aluma-Pro Plus or XR-Pistol Plus and U-groove drive rolls separately)	951292	With standard motor, optimized for MPa power sources with push-pull capability		
Remote Voltage Control	194988 194991	Field. Non-digital control <i>(S-74S model only)</i> Field. Non-digital control <i>(D-74S model only)</i>		
Remote Configurations		See page 4		
Replacement Gun and Consumables				
Bernard <sup>™</sup> BTB Gun 400 A	Q4015AE8EMC	400 A, 15 ft. (4.6 m)		
KR-Aluma-Pro <sup>™</sup> Plus and XR <sup>™</sup> -Pistol Plus		For MPa Plus wire feeders only. See page 7		
Centerfire™ consumables				
Power Sources				
nvision™ 352 MPa and 450 MPa		See literature DC/23.6		
KMT <sup>®</sup> 304/350/450		See literature DC/18.8, DC/18.93 and DC/18.94		
CP-302 and Deltaweld <sup>®</sup> Series		See literature DC/13.0 and DC/16.2		
Dimension™ 302 and 452 and Dimension™ 650		See literature DC/19.2 and DC/19.3		
Accessories				
ndustrial MIG 4/0 Kits		See page 6		
Carrying Cart	056301			
Feeder Cart	142382			
Furntable Assembly	146236			
langing Bail	058435	Electrically isolated		
Vire Straightener		See page 6		
Spool Covers		See page 6	_	
Spool Adapter	047141			
Vire Reel Assembly	108008			
Reel Covers		See page 6		
Extension Cables		See page 6		
Swingarc™ Boom-Mounted Wire Feeders		See literature M/13.11		1

Date:

Distributed by:

Total Quoted Price:

