Deltaweld 350 Systems

MIG Welding Systems



Quick Specs

Heavy Industrial Manufacturing

General manufacturing General fabrication Structural steel fabrication Transportation Sheet metal fabrication Light-gauge tube and sheet

Processes

MIG (GMAW-P) Flux-cored (FCAW) Accu-Pulse® MIG (GMAW-P) (with Intellx™ Pro feeder)

Auxiliary Power 115 V standard

Input Power

208/230/460 V, 3-phase, 60 Hz

Rated Output

350 A at 60% duty cycle

Output Range

20-400 A, 10-38 V

Make Your Move

The new standard in manufacturing provides the solution for welders of all skill levels, plus pulsed MIG capabilities with Intellx Pro integrated packages.

Ready to weld

Reduce the time and hassle of setting up welding systems. Make your move to a weld-ready Deltaweld MIGRunner™:

Dedicated wire feeder options

- Intellx feeder New arc control feature means welders can produce better welds with minimal parameter adjustments.
- Intellx Pro feeder Adds Accu-Pulse®, EZ-Set, steel weld programs, and memory buttons.

Legacy meets pulse

Accu-Pulse offers a more forgiving arc and compensates for variations in operator technique, providing a wider operating window.

Easy to use

EZ-Set simplifies parameter setup based on material thickness, removing complexity.



Insight

Optional Welding Intelligence™ weld monitoring system. Get more done, produce higher-quality welds and control costs. See page 4 for more information.











Deltaweld 350 MIGRunner™ with Intellx™ Pro feeder shown.



Power source is warrantied for three years, parts and labor.

Original main power rectifier parts are warrantied for five years.

Gun warrantied for 90 days, parts and labor.



Miller Electric Mfg. LLC

An ITW Welding Company 1635 West Spencer Street P.O. Box 1079 Appleton, WI 54912-1079 USA

Equipment Sales US and Canada

Phone: 866-931-9730 FAX: 800-637-2315

International Phone: 920-735-4554 International FAX: 920-735-4125

MillerWelds.com





Deltaweld® 350 System Features



Balanced-pressure drive-roll design and tensioners feed wire in its truest and straightest form for consistent feedability, resulting in better welding performance.

Accu-Mate™ connection aligns the gun perfectly in the drive-roll carrier — preventing the gun from being pulled loose and providing consistent wire feeding.

Drive rolls and guides are common with other Miller® industrial feeders (use existing, not new parts).

Inlet guide and intermediate guide installation is toolless.

Rotatable drive assembly allows operator to rotate the drive, eliminating severe bends in the wire feed path. This extends gun-liner life and aids in feeding difficult wires.



Quality-engineered cable management protects your
connections to keep you productive.



Intellx Pro single-wire feeder shown.

Memory buttons for quick program recall

Display and controls for volts/arc length, wire feed speed, and EZ-Set (if selected)

Arc control to fine tune the welding arc

LCD setup screen for easy selection of welding processes

Jog and purge button

Trigger hold, trigger select, preflow and postflow buttons



Deltaweld 350 with Insight Core™ shown.

Wind Tunnel Technology[™].

Internal air flow that protects electrical components and PC boards from dirt, dust, debris — greatly improving reliability.

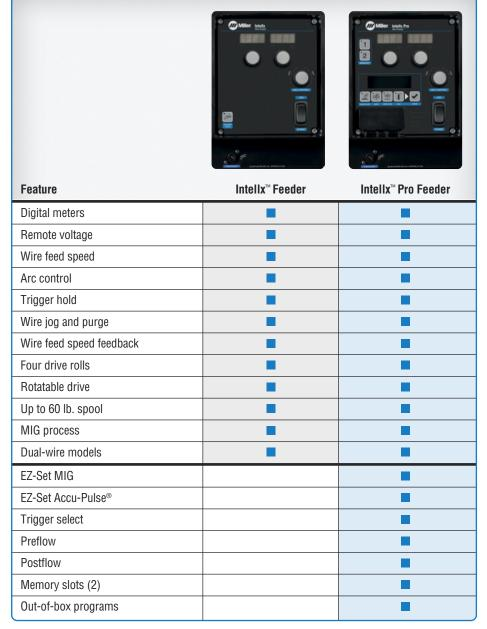
Fan-On-Demand™ operates only when needed reducing noise, power consumption, and the amount of airborne contaminants pulled through the machine.

ArcConnect™ is a next generation communication that utilizes high speed signals to improve weld performance and allow point-of-use controls to be located at the feeder.

Standard 115-volt auxiliary power provides 15 amps of circuit-breaker-protected power.



Intellx[™] Feeder Features



Processes available include:

- MIG
- EZ-Set MIG (Intellx Pro only)
- EZ-Set Accu-Pulse (Intellx Pro only)



Feeder programs (Intellx Pro only) available include:

- Steel
- Stainless steel
- Flux-cored
- Metal-cored
- · Different wire sizes
- · Different gas types



Single-wire feeder swivels for convenience and function, eliminating wear on gun and liner assembly. It moves with the MIG gun, allowing operator to see the front of the feeder and which parameters are selected.



Dual-wire models allow two different wire types to be available on one feeder, avoiding downtime from changing spools and drive rolls.



Deltaweld® 350 System Processes

Take the performance of each process to the highest level

Accu-Pulse®

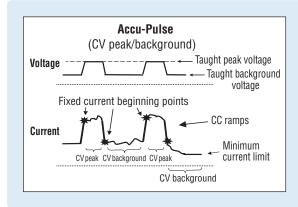
- · More forgiving arc compensates for variations in operator technique
- · Most adaptive arc on 16 gauge (1.6 mm) and thicker
- · Designed for all weld positions





Best For	Standard Spray	Accu-Pulse	Short Circuit
Deposition	A	A	D
Gap filling	D	В	A
Low heat input	D	В	A
Out-of-position welds		A	В
Low spatter	A	A	С
Thick metals	A	A	D
Thin metals		В	A
Increased travel speed	A	A	В
	нот 📰		COLD

Ratings A, B, C, and D are relative values. An "A" rating indicates a best fit between your performance needs and process. A "blank" rating indicates that the process is not recommended for that application.



The Accu-Pulse process allows for precise control of the pulse arc. Accu-Pulse provides optimum molten puddle control and has power to increase wire feed speeds and deposition 20 to 25 percent in many applications. In most cases, slightly different ratios of gas mixtures will perform well using a similar program and adjusting arc length or the appropriate arc control for the selected process. Contact Miller for more information on less common materials and gas combinations.

Insight Welding Intelligence: The Total Welding Data Solution

With an Insight weld monitoring system you can get more done, produce higher-quality welds and control costs. Learn more at MillerWelds.com/insight

Insight Core is an easy-to-use welding information solution that gives visibility into your operation so you can improve productivity.

- Measure welding productivity. See each welder's arc-on time to set baselines, plan improvements and measure goals.
- View easy-to-understand reports. Dashboards show trends and develop reports. Compare welders, cells and plants.
- · Identify welding costs. Make improvements to reduce expenses.
- · Easily install and use. Just connect it to the internet. View secure data on any web-connected device anywhere.





Deltaweld 350 with Insight Core shown. See page 8 for a complete list of models with Insight Core.



Deltaweld 350 Specifications (Subject to change without notice.)







Mode	Amp/Volt Ranges	Rated Output	Amps I 208 V	nput at I 230 V	Rated Ou 460 V	ıtput, 60 575 V	Hz, 3-	Phase KW	Dimensions (Includes lift eye)	Net Weight
MIG	10-38 V	300 A at 29 VDC, 100% duty cycle	29.3	26.5	14.6	_	11.6	10.0	H: 22.36 in. (568 mm)	115 lb.
(GMAW)		350 A at 31.5 VDC, 60% duty cycle	36.7	33.4	18.1	_	14.5	12.5	W: 15.35 in. (390 mm)	(52.2 kg)
		425 A at 35.25 VDC, 30% duty cycle	50.0	45.1	23.1	_	18.5	16.9	D: 29.15 in. (740 mm)	

Certified by Canadian Standards Association to both the Canadian and U.S. Standards.

Intellx[™] Feeder Specifications (Subject to change without notice.)

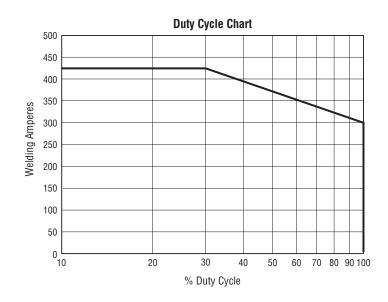




Input Power	Welding Power Source	Input Welding Circuit Rating	Wire Feed Speed	Wire Diameter Capacity	Maximum Spool Size Capacity	Dimensions	Net Weight
50 VDC	Deltaweld 350 or 500	600 A at 113 VDC, 60% duty cycle	50–780 ipm (1.3–19.8 m/min.)	.023-5/64 in. (0.6-2.0 mm)	18 in. (457 mm) 60 lb. (27 kg)	Single-wire: H: 16.25 in. (413 mm) W: 12.38 in. (314 mm) D: 27.88 in. (708 mm) Dual-wire: H: 14 in. (356 mm) W: 18 in. (457 mm) D: 34.5 in. (876 mm)	Single-wire: 44.8 lb. (20.3 kg) Dual-wire: 77 lb. (34.9 kg)

Certified by Canadian Standards Association to both the Canadian and U.S. Standards.

Deltaweld® 350 Performance Data





Genuine Miller® Accessories



Cart Accessory Kit 301528

Deltaweld 350/500 Running Gear 301523

Features small footprint, dualcylinder rack, chains for gas cylinders, ergo-

nomic handle design and lockable front casters with two torch holders, and storage area below.

Single-wire feeder kit for use with running gear

301523. See note below for dual-wire feeder kit.

Consists of flowmeter regulator with 5-foot (1.5 m)

gas hose, 10-foot (3 m) 4/0 feeder weld cable with

lugs, 15-foot (4.6 m) work cable with 600-amp

C-clamp, and 9-foot (2.7 m) ArcConnect control/

motor cable. Dual kit comes with an additional

Note: For dual-wire feeder kit both 301528 and

flowmeter regulator and gas hose.

301579 are required.



Stationary Handle Kit 301529

Allows easy movement and portability of the power source.



Feeder Swivel Kit 301533

For single- and dual-wire feeders. Allows feeder to mount to the top of Deltaweld.

Note: ONLY the single-wire feeder can swivel.



Hanging Bail 058435

Used for suspending feeder over work area.



ArcConnect Control/Motor Cables

280471009 9 ft. (2.7 m)

280471015 15 ft. (4.6 m)

280471025 25 ft. (7.6 m)

280471050 50 ft. (15.2 m)

280471075 75 ft. (22.9 m)

280471100 100 ft. (30.5 m)

280471150 150 ft. (45.7 m)

Connects power source directly to feeder or remote operator interface.

Note: Cables cannot be joined together to create longer lengths and extension cables are not available.



Work Sense Leads (volt sense) 300461 25 ft. (7.6 m) 300462 50 ft. (15.2 m) When connected from the back of the wire feeder to the workpiece, the work

sense lead provides accurate voltage feedback on the wire feeder display, and compensates for any voltage drop from the weld cables.

Drive Roll Kits and Guides

Select drive roll kits from chart below according to type and wire size being used. Drive roll kits include four drive rolls, necessary guides and feature an anti-wear sleeve for inlet guide.

Wire Size	"V" groove for hard wire	"U" groove for soft wire or soft-shelled cored wires	"V" knurled for hard-shelled cored wires	"U" cogged for extremely soft wire or soft-shelled cored wires (i.e., hard facing types)
.023/.025 in. (0.6 mm)	087132	_	_	_
.030 in. (0.8 mm)	046780	_	_	_
.035 in. (0.9 mm)	046781	044750	046792	_
.035 and .045 in. (0.9 and 1.2 mm)	227061*	244293**	_	_
.040 in. (1.0 mm)	191917	_	_	_
.045 in. (1.1/1.2 mm)	046782	046785	046793	083319
.052 in. (1.3/1.4 mm)	046783	046786	046794	_
1/16 in. (1.6 mm)	046784	046787	046795	046800
.068/.072 in. (1.8 mm)	_	_	_	_
5/64 in. (2.0 mm)	_	046788	046796	046801

^{*}Included with Intellx feeders. Drive roll is dual-size reversible with one .035-inch and one .045-inch groove.

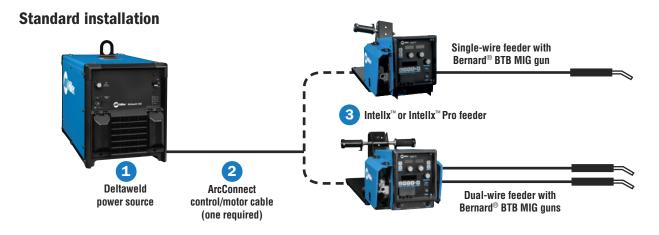
Wire Guides

Wire Size	Inlet Guide	Intermediate Guide
.023040 in. (0.6-1.0 mm)	221030	056206
.045052 in. (1.2-1.3 mm)	221030	056207
1/16-5/64 in. (1.6-2.0 mm)	221030	056209
5/64-1/8 in. (2.0-3.2 mm)	229919	056211

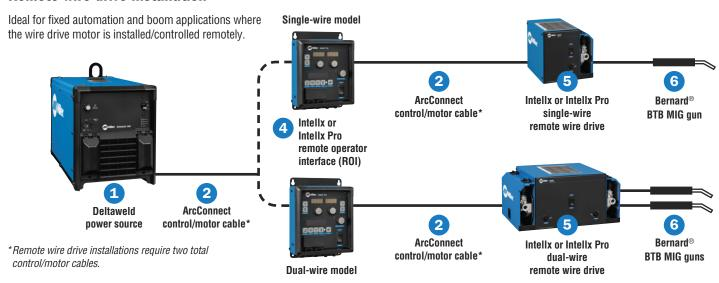


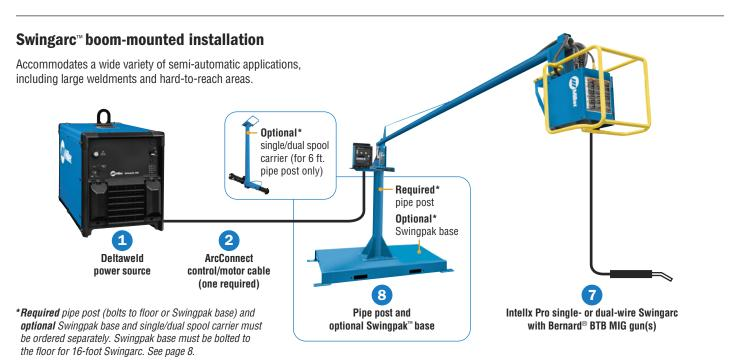
^{**}Drive roll is dual-size reversible with one .035-inch and one .045-inch groove which also accommodates .047-inch (3/64-inch) wire.

Typical Deltaweld® 350 System Installations



Remote wire drive installation







Ordering Information Most popular models

Deltaweld® 350 Packages	Stock No.	Description	Qty.	Price
Deltaweld 350 MIGRunner™ w/Single-Wire Intellx™ 951792 Deltaweld 350 MIGRunner™ w/Single-Wire Intellx Pro 951777 Deltaweld 350 MIGRunner™ w/Single-Wire Intellx Pro 951825 and Insight Core™ 951817 Deltaweld 350 MIGRunner™ w/Dual-Wire Intellx Pro 951818		Includes Deltaweld 350 power source (907747 or 907747002 on		
Deltaweld 350 MIGRunner™ w/Single-Wire Intellx Pro	951777 ◀	Insight Core package), single- or dual-wire bench feeder with Bernard® BTB Gun 300 A (two with dual-wire feeders) and .035/.045 in.		
	951825	V-grooved drive rolls, factory-installed running gear with cable holder, gun holders, and chains for gas cylinders, cart accessory kit for single-		
Deltaweld 350 MIGRunner™ w/Dual-Wire Intellx	951817	or dual-wire feeder (see page 6), and quick-setup guide and video		
Deltaweld 350 MIGRunner™ w/Dual-Wire Intellx Pro	951818			
Deltaweld 350 w/Running Gear, Cart Accessory Kit and Insight Core™	907802	Same as above, but without wire feeder and MIG gun (see options below). If ordering a dual-wire feeder, also order accessory kit (301579)		

Power Sources	Stock No.	Description	Qty.	Price
Deltaweld® 350 208/230/460 V	907747 ◀ 907747001 907747002	With ArcConnect With ArcConnect, meters and 14-pin receptacle With ArcConnect and Insight Core		
Cables and Leads	907747003	With ArcConnect, 14-pin receptacle and Insight Core		-
ArcConnect Control/Motor Cables		See page 6 for available lengths		
Vork Sense Leads (volt sense)		See page 6 for available lengths		
eeder, ROI and Swingarc				
3 Intellx Bench-Style Wire Feeders	951783 951815	Single-wire feeder with Bernard BTB Gun 300 A and .035/.045 in. V-groove drive rolls Dual-wire feeder with two Bernard BTB Gun 300 A and .035/.045 in. V-groove drive rolls		
Intellx Pro Bench-Style Wire Feeders	951784 ◀ 951816	Single-wire feeder with Bernard BTB Gun 300 A and .035/.045 in. V-groove drive rolls Dual-wire feeder with two Bernard BTB Gun 300 A and .035/.045 in. V-groove drive rolls		
4 Intellx Remote Operator Interface (ROI)	301548 301551	Control box for single-wire drive assembly Control box for dual-wire drive assembly		
Intellx Pro Remote Operator Interface (ROI)	301552 301553	Control box for single-wire drive assembly Control box for dual-wire drive assembly		
5 Intellx Remote Wire Drive	301554 301555	Single-wire drive assembly Dual-wire drive assembly		
6 Bernard BTB Gun	Q3015AE8XMC Q4015AE8EMC	300 A, 15 ft. (4.6 m) with Centerfire™ consumables 400 A, 15 ft. (4.6 m) with Centerfire™ consumables		
7 Intellx Pro Swingarc™ Boom-Mounted Wire Feeders	951804 951806 951805	12 ft. single-wire model w/Bernard BTB Gun 400 A and .035/.045 in. V-groove drive rolls 16 ft. single-wire model w/Bernard BTB Gun 400 A and .035/.045 in. V-groove drive rolls 12 ft. dual-wire model w/two Bernard BTB Gun 400 A and .035/.045 in. V-groove drive rolls		
8 Pipe Post	149838 149839	4 ft. pipe post. Required for mounting Swingarc booms 6 ft. pipe post. Required for mounting Swingarc booms		
Swingpak™ Base	183997	Optional mounting platform for pipe post		
ingle/Dual Spool Carrier	300352	Optional spool carrier for 6 ft. pipe post		
oom Retrofit Kits	301470 301471	Single boom. Retrofits Deltaweld onto 70 Series Swingarc™ Dual boom. Retrofits Deltaweld onto 70 Series Swingarc™		
Accessories		See page 6		T

Date: Total Quoted Price:

Distributed by:

