## Trailblazer<sup>®</sup> 325 Diesel

**Processes** 

Stick (SMAW)

MIG (GMAW)\*

DC TIG (GTAW)

RMD®\*\*

Flux-cored (FCAW)\*

Pulsed MIG (GMAW-P)\*\*

Rated: 3/16-inch carbons, Capable: 1/4-inch carbons

Air carbon arc (CAC-A) cutting and gouging

Output Range DC stick 20–325 A

Diesel Engine-Driven Welder/AC Generator

MIG/flux-cored 15–40 V DC TIG 20–325 A

Generator Power Output Rated at 104°F (40°C)

12,000 watts peak, 10,500 watts continuous

#### **Excel<sup>™</sup> Power** (Recommended option)

2,400 watts (120 V, 20 A) 60 Hz pure sine power\*\*\*

\*With wire feeder.

\*\*With ArcReach Smart Feeder only.

\*\*\*Engine speed rpm may vary while welding.

## Trailblazer welder/generators deliver unbeatable arc performance providing the smoothest, most stable arc in the industry.

The Trailblazer exclusive

Quick

**Specs** 

technologies — Auto-Speed<sup>™</sup> and optional Excel<sup>™</sup> power deliver superior runtimes, increased fuel efficiency, and improved welder/generator performance.

Industrial

Fabrication

Repair

Pipe

Maintenance

Sheet metal

Structural steel work

Applications

No other compact machine in the 300-amp class delivers more welding power or more auxiliary power with better fuel efficiency and less noise — for productive, profitable, quieter jobsites.



Optimized arc control for stick welding applications. See page 2.







Full control of your machine in the palm of your

hand. See page 2.

NEW!

## ArcReach

Parameter control at the wire feeder or pendant without needing a control cord. See page 2.

Trailblazer 325 Diesel with ArcReach and optional wireless interface control and Excel power shown.



Welder/generator is warrantied for three years, parts and labor. Engine is warrantied separately by the engine manufacturer.



Miller Electric Mfg. LLC

An ITW Welding Company 1635 West Spencer Street P.O. Box 1079 Appleton, WI 54912-1079 USA **Equipment Sales US and Canada** 

Phone: 866-931-9730 FAX: 800-637-2315 International Phone: 920-735-4554 International FAX: 920-735-4125





## **Trailblazer® Technologies**

#### Dynamic DIG<sup>™</sup> technology




Ultra-adaptive arc control. Unlike conventional DIG that provides a preset amount of short-clearing current, Miller-exclusive Dynamic DIG technology works on a time-based algorithm that automatically adjusts the amount of current required to clear a short. Delivers a smoother more consistent arc that can be tailored to match application. material, fit-up and welder technique.

#### Auto-Speed<sup>™</sup> technology

Matches engine speed to load — a Miller exclusive. Get the welding power you need - plus reduced fuel consumption and lower noise levels for a more profitable jobsite.

Auto-Speed technology responds to weld requirements by automatically adjusting engine speed to one of five rpm levels so the engine never works harder than necessary. Weld up to 135 amps while the engine remains at idle (1,800 rpm), saving up to 15 percent in fuel over competitive units, and drastically reducing jobsite noise.



#### ArcReach<sup>®</sup> technology

Parameter control at the wire feeder or ArcReach pendant without needing a control cord. An ArcReach system allows you to change weld settings from your ArcReach feeder or stick/TIG remote, saving a trip to the power supply.

#### Wireless interface control (option)



Get full control of your machine in the palm of your hand

With wireless interface control, you can change welding processes, adjust parameters, select and save preset programs, turn the machine on/off, get service reminders and more from wherever you are on the jobsite. Extend time between fill ups and maintenance intervals while eliminating the need to go back to your machine to make adjustments.

Wireless interface control is a factory-installed option available on the Trailblazer 325 Diesel.

ArcReach technology uses the existing weld cable to communicate welding control information between the feeder or stick/TIG remote and the power source. This technology eliminates the need for control cords, and their associated problems and costs.



SELECT PROCESSES

View and select between all available processes.

**CONTACTOR ON/OFF** Turn contactor on/off manually in remote welding mode.

**ENGINE ON/OFF** Turn engine on/off with remote.

#### **CUSTOM PROGRAMS**

Save custom presets in up to four programs and easily switch between pre-programmed settings.

#### FINE-TUNE ARC

Quickly adjust and save arc control settings including DIG, DIG range inductance and Auto-Stop.

AMP/VOLT ADJUST

Adjust amperage or voltage, by increments or percentage, while welding.

#### Excel<sup>™</sup> power (option)

Power at idle — a Miller exclusive. Unlike competitive machines that provide auxiliary power only at 3,600 rpm (max). Excel power delivers a full 2.400 watts (20 A) of 120-volt inverter-based, pure sine-wave power at 2,400 rpm. With Excel power you can operate jobsite tools like grinders at quiet, fuel-saving speeds.

Refueling time and operating costs are reduced with Excel power, which means more productivity and profitability. Plus everyone on the jobsite gets a better working environment because noise levels and exhaust emissions are lowered. Excel power - available only from Miller.





Based on generator-only use for total runtime.



## **Trailblazer® Benefits**

#### **Fewer refueling trips**

No other diesel welder/generator in the 300-amp class lets your crews spend more time working and less time refueling - because only Trailblazer welder/generators provide Auto-Speed<sup>™</sup> technology, plus the Excel<sup>™</sup> power option, to deliver maximum runtime.

With optional wireless interface control, you can instantly turn your machine off when needed to save you even more fuel.

#### Maximum cost savings

Less money spent on fuel means more profit for you. Every Trailblazer welder/generator has fuel-saving Auto-Speed technology; add optional Excel power to save even more on fuel costs and enjoy a combination of advanced, profit-enhancing features that are only available on a Trailblazer welder/generator.

Maximize your savings with optional wireless interface control which allows you to turn your machine off remotely, saving you more money on fuel.

#### **Quieter jobsites**

Quieter jobsites are more productive because work crews can communicate easier, and work can start earlier and end later ---even in noise-sensitive areas. Miller-exclusive Auto-Speed technology makes this welder/generator the quietest Trailblazer diesel yet --- rated at 70 db at idle (1,800 rpm). If your jobsite needs a welder/generator, it needs a Trailblazer welder/generator --- because no other diesel-fueled choice in this category is as quiet.

Optional wireless interface control makes it easy to shut off the machine remotely when it's not in use, so you can lower noise levels and hear what's going on around you.

#### More portable, uses less truck and jobsite space

Trailblazer welder/generators use up to 24 percent less cubic space and weigh up to 10 percent less than other welder/generators in their class — which means moving them is faster and easier, for maximum productivity. And because they take up less space, Trailblazer welder/ generators let work trucks carry more equipment and gear - so your work crews can be ready for anything.

#### Unbeatable arc performance

Wide amperage output with better welding deposition rates means you can get jobs done faster, saving time and money. The Trailblazer also has precise arc control, which allows you to fine-tune the arc to match your

personal preferences and quickly dial in the perfect parameters to optimize weld quality and maximize productivity across a variety of applications and welding processes.







Miller



## Specifications (Subject to change without notice.)



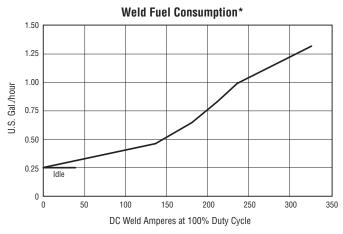
Welding Mode	Process	Amp/Volt Ranges	Rated Weld Output at 104°F (40°C)*	Single-Phase Generator Power	Sound Levels at 7 m (23 ft.)	Dimensions	Net Weight**
CC/DC	Stick/TIG	20-325 A	325 A at 33 V, 100% duty cycle	Peak 12,000 watts Continuous 10,500 watts	Weld 135 A load: 70 dB (94 Lwa), 325 A load: 81.5 dB (106.5 Lwa) Generator power	H: 28 in. (711 mm) H: 34.375 in. (873 mm)	620 lb. (281 kg)
CV/DC	MIG/FCAW	15–40 V	325 A at 33 V, 100% duty cycle	Excel <sup>™</sup> power (optional) 2,400 watts, 20 A at 120 V, 60 Hz pure generator power at 2,400 rpm and while welding	Excel power (optional): 75 dB (100 Lwa), 12 kW standard power: 81.5 dB (106.5 Lwa)	(to top of exhaust) W: 20 in. (508 mm) D: 45.375 in. (1,153 mm)	

\*Rated at sea level. \*\*Net weight without fuel. 🚯 Certified by Canadian Standards Association to both the Canadian and U.S. Standards.

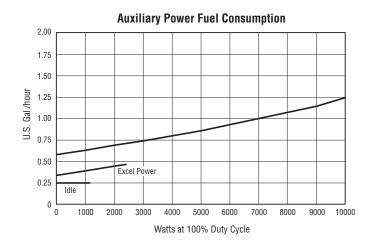
#### Engine Specifications (Engines warrantied separately by the engine manufacturer.)

Engine Brand and Warranty	Horsepower (HP)	Туре	Weld Speed	Idle Speed	Fuel Capacity	Oil Capacity	Standard Shutdowns
Kubota D902, 2-year limited North American warranty	24.8 hp at 3,600 rpm	Three-cylinder, industrial liquid-cooled diesel	Auto-Speed™ 1,800, 2,400, 2,800, 3,200 or 3,600 rpm	1,800 rpm or 2,400 rpm	12 gal. (45 L)	3.9 qt. (3.7 L)	High coolant temperature/ Low oil pressure/low fuel


## **Performance Data**



\*Fuel curve was generated using NEMA recommended voltage/amperage levels.

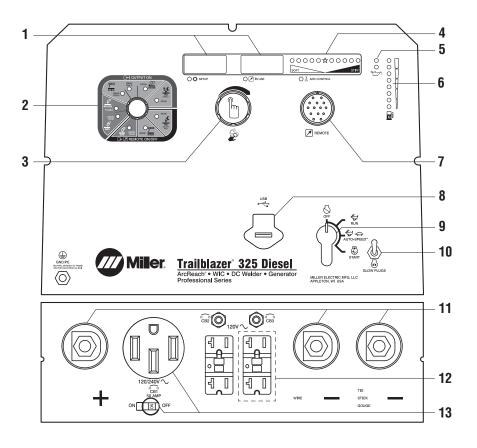


## **Mounting Specifications**



A. 20 in. (508 mm)
B. 16.5 in. (419 mm)
C. 1.75 in. (44 mm)
D. 6.062 in. (154 mm)
E. 32.75 in. (832 mm)
F. 45.375 in. (1,153 mm)
G. .406 in. (10.3 mm) diameter

## **Function and Benefit Guide**



- 1. Self-calibrating digital meters with SunVision<sup>™</sup>
  - Preset and actual amperage/voltage
  - Process settings
  - Maintenance functions: hour meter, oil change interval, rpm
- 2. Weld process selection switch
- 3. Pushbutton main control knob used for adjusting amperage/voltage, adjusting arc control, and accessing the service menu.
- 4. Adjustable arc control adjusts DIG when process control is in stick modes and adjusts inductance when process control is in FCAW or MIG modes. The amount of DIG determines how much amperage (heat) varies with stick arc length. Inductance determines the "wetness" of the weld puddle.
- Maintenance interval reminder. Yellow and red indicator lights let an operator know when the machine is approaching, and finally in need of routine maintenance.

- 6. Front-panel fuel-gauge LEDs indicate fuel level. Low fuel shutdown automatically detects and shuts engine off prior to running out of fuel.
- 7. Standard 14-pin receptacle for simple connection of remote controls and wire feeders. Includes Auto Remote Sense<sup>™</sup> which automatically switches from panel to remote amperage/voltage (A/V) control with remote connected. Eliminates confusion of a panel/remote switch.
- 8. USB port allows software updates from a USB drive. A summary file of recorded data from the unit will be saved to a USB drive that is inserted.
- **9. Engine control.** Run/idle position adjusts engine to run at lower speeds depending on total power needed for welding.
- **10. Glow plugs** assist in cold weather starting.
- 11. Weld output terminals

- 12. Optional Excel<sup>™</sup> power (factory option, see page 8) provides pure generator power at 2,400 rpm and while welding. Note: If Trailblazer is ordered without Excel power option, unit is shipped with two 20 A, 120 V duplex receptacles with circuit breakers and ground fault.
- 13. 50 A, 120/240 V receptacle with circuit breaker Note: For matching plug, order 119172.



## **Genuine Miller**<sup>®</sup> **Options** \*Available as factory option. See ordering information on back page.

**GFCI Receptacles\* 300975** Field Kit contains two GFCI 120 V duplex receptacles. (240 V GFCI receptacle not required.)

**Cold Weather Kit 301115** Field Includes block heater for improved starting, and a fuel heater for optimal filtration in cold temperatures.

#### Spark Arrestor 043579 Field

Mandatory when operating on California grasslands, brush or forest-covered land, and all national forests. For other areas, check your state and local laws.



Female Receptacle

Full KVA Adapter Cord 300517 Field NEMA 14-50P to NEMA 6-50R. Adapts engine drive 120/240 V plug to common Millermatic<sup>®</sup> and Spectrum<sup>®</sup> 240 V plug.



Full KVA Plug Kit 119172 Field 120/240 V, 50 A plug (NEMA 14-50P) to fit full KVA receptacle.

**Diesel Engine Filter Kit** 259935 Field Includes air filter, oil filter, fuel pre-filter and primary fuel filter.

### **Genuine Miller® Accessories**



Never Flat<sup>™</sup> Tires

Available on Bobcat and Trailblazer running gear. • Reduce costly jobsite

- downtime
   Maintain constant tire pressure and will not develop flats
- Protect against punctures
- Preserve maneuverability, even when weighed down with heavy welding cable



#### All-Purpose Running Gear 300477

Includes two heavy-duty 15-inch Never Flat<sup>™</sup> tires, two 8-inch rubber swivel casters and a heavy-duty handle. Recommended for all surfaces and applications, and is easy to move around the jobsite.



**Protective Cage with Cable Holders 195331** Rugged cage with cable holders protects your investment. Can be used with running gear, gas cylinder mounting assembly, or with trailer. *Note: Not for use with protective cover.* 



Protective Cover 301099

Heavy-duty, water-resistant and mildewresistant cover protects and maintains the finish of the welder.

## Wireless Interface Control Protective Covers 287594

Five-pack of screen protectors for wireless interface control remote.

#### **MIG/Flux-cored Welding**



ArcReach® SuitCase® 8 951726 With Bernard® BTB Gun 300 A 951727 With Bernard® S-Gun<sup>™</sup> 951728 With Bernard® Dura-Flux<sup>™</sup> gun ArcReach® SuitCase® 12 951729 With Bernard® BTB Gun 300 A 951730 With Bernard® S-Gun<sup>™</sup> 951731 With Bernard® Dura-Flux<sup>™</sup> gun ArcReach® SuitCase® 12 Heavy Duty 301604 Feeder only — for 3/32-inch cored wire Portable feeder designed to run off of arc voltage.

Portable feeder designed to run off of arc voltage. When paired with an ArcReach power source, provides remote control of the power source without a control cord — saving time and money. See literature M/6.55.



#### ArcReach<sup>®</sup> Smart Feeder 951733

For use with ArcReach models only (see page 2 for more information). Includes drive rolls and Bernard® PipeWorx 300-15 MIG gun. For MIG, FCAW, and advanced RMD® literature M/6 55

and pulse processes. See literature M/6.55.



SuitCase® 12RC Wire Feeder 951580 Lightweight and flexible enough to run wires up to .062-inch diameter. Includes remote voltage control, drive roll kit and

Bernard® BTB Gun 300 A. See literature M/6.5.



**Spoolmatic® 30A Spool Gun 130831** Air-cooled, 200-amp, one-pound spool gun for aluminum MIG. See literature M/1.73. Requires WC-24 Control **137549**.

#### $\mathbf{X}\mathbf{R}^{\scriptscriptstyle{\mathrm{TM}}}$ Wire Feeders and Guns

Push-pull system designed to handle difficultto-feed soft alloy wires such as aluminum. See literature M/1.7 through M/1.74.



## Genuine Miller<sup>®</sup> Accessories (Continued)

#### Stick (SMAW) Welding



#### Weld Leads

**2/0 Stick Cable Set, 50 ft. (15 m) 173851** Consists of 50-foot (15 m) 2/0 electrode cable with holder, and 50-foot (15 m) work cable with clamp. 350 A, 100% duty cycle.

## 2/0 Stick Cable Set, 100/50 ft. (30.5/15 m) 043952

Consists of 100-foot (30.5 m) 2/0 electrode cable with holder, and 50-foot (15 m) work cable with clamp. 300 A, 100% duty cycle.

#### AC TIG (GTAW) Welding



**Dynasty® 210 Series** For portable AC/DC TIG. See literature AD/4.81.

Spectrum 375 X-TREME and 625 X-TREME shown. Spectrum<sup>®</sup> 375 X-TREME<sup>™</sup> 907529 See literature PC/9.2. Spectrum<sup>®</sup> 625 X-TREME<sup>™</sup> 907579

Spectrum<sup>®</sup> 625 X-TREME<sup>™</sup> 9075 See literature PC/9.6.

Spectrum<sup>®</sup> 875 907583 See literature PC/9.8.

**Plasma Cutting** 

The Spectrum 375 X-TREME and 625 X-TREME come complete with protective X-CASE<sup>™</sup> (not shown).

#### **Remote Solutions**



ArcReach® Stick/TIG Remote 301325 When paired with an ArcReach power source, provides remote control of the power source without a control cord — saving time

and money. See literature AY/14.5.

# F a p r r L



#### Wireless Remote Hand Control 301582

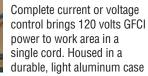
For remote current, voltage and contactor control. Receiver plugs directly into the 14-pin receptacle of Miller machine. Up to 300-foot (91.4 m) operating range.

## RHC-14 Hand Control 242211020

Miniature hand control for remote current and contactor control. Dimensions:  $4 \times 4 \times$ 3.25 inches (102 × 102 × 82 mm).

Includes 20-foot (6 m) cord and 14-pin plug.

#### PRHC-14 Hand Control 195511



and includes 125-foot (38 m) cord with plugs.

#### **Extension Cables for 14-Pin Remote Controls**

**242208025** 25 ft. (7.6 m) **242208050** 50 ft. (15.2 m) **242208080** 80 ft. (24.4 m)

#### Remote Output Panel Kit 951850

If your welder/generator is mounted on a truck, easily locate the outputs at the point of use with the auxiliary power and weld output remote panel. See literature AY/20.5.

## Trailers and Hitches (Note: Trailers are shipped unassembled.)



**HWY-Mid Frame Trailer 301438** 1,424-pound (646 kg) capacity highway trailer with welded steel tubing frame, heavy-duty axle with roller bearing hubs and leaf-spring suspension. Includes jack stand, fenders, lights, and dual hitch with 2-inch (50 mm) ball hitch and 3-inch (76 mm) lunette eye.



**Cable Tree 043826** Provides an area to conveniently wrap weld cables and extension cords.



#### 2-In-1 Document/ Fire Extinguisher Holder 301236 Stores documents and

Stores documents and holds a five-pound fire extinguisher.

Note: Holder shown mounted on trailer. Fire extinguisher not included.

#### Trailer Specifications (Subject to change without notice.)

Model	Gross Axle Weight Rating	Gross Vehicle Weight Rating	Net Payload	Height of Bed	Road Clearance	Track (Center to center of tires)	Standard Tires (Standard rating or P-size rating)	Dimensions	Net Weight
HWY-Mid	1,605 lb.	1,424 lb.	1,424 lb.	19.5 in.	8 in.	46 in.	ST175/80D-13	Length: 101 in. (2,565 mm)	181 lb.
Frame	(728 kg)	(646 kg)	(646 kg)	(495 mm)	(203 mm)	(1,168 mm)	Load Range C	Width: 55 in. (1,397 mm)*	(82 kg)

\*Width at outside of fenders.



## **Ordering Information**

Equipment and Options	Stock No.	Description	Qty.	Price
Trailblazer® 325 Diesel (Kubota engine)	907799 907799001 907799002	Base model With GFCI receptacles With Excel™ power and GFCI receptacles		
	907799003	With Excel <sup>™</sup> power, GFCI receptacles and wireless interface control		
Field Options Options listed below can be ad	dded to the above	packages. Installation is required.		
GFCI Receptacles	300975			
Cold Weather Kit	301115			
Spark Arrestor	043579			
Full KVA Adapter Cord	300517			
Full KVA Plug	119172			
Diesel Engine Filter Kit	259935			
Accessories				
All-Purpose Running Gear	300477	With Never Flat™ tires		
Protective Cage with Cable Holders	195331	Not for use with protective cover		
Protective Cover	301099			
Wireless Interface Control Protective Covers	287594	Five-pack of screen protectors for wireless interface control remote		
MIG/Flux-cored Welding				
ArcReach <sup>®</sup> SuitCase <sup>®</sup> 8	951726	With Bernard <sup>®</sup> BTB Gun 300 A		
	951727	With Bernard <sup>®</sup> S-Gun <sup>™</sup>		
	951728	With Bernard <sup>®</sup> Dura-Flux <sup>™</sup> gun		
ArcReach <sup>®</sup> SuitCase <sup>®</sup> 12	951729	With Bernard <sup>®</sup> BTB Gun 300 A With Bernard <sup>®</sup> S-Gun™		
	951730 951731	With Bernard® S-Gun With Bernard® Dura-Flux <sup>™</sup> gun		
ArcReach <sup>®</sup> SuitCase <sup>®</sup> 12 Heavy Duty	301604	Feeder only — for 3/32-inch cored wire	_	
ArcReach <sup>®</sup> Smart Feeder	951733	For use with ArcReach models only. MIG/FCAW/RMD <sup>®</sup> /pulse feeder with		
		Bernard <sup>®</sup> PipeWorx 300-15 MIG gun. Tweco <sup>®</sup> -style connectors		
SuitCase® 12RC	951580	With Bernard <sup>®</sup> BTB Gun 300 A. See literature M/6.5		
Spoolmatic <sup>®</sup> 30A Spool Gun	130831	Requires WC-24 control. See literature M/1.73		
WC-24 Control	137549	See literature M/1.73		
XR™ Wire Feeder Control and Guns		See literature M/1.7 through M/1.74		
Stick Welding		See page 7		
TIG Welding		See page 7		
Plasma Cutting		See page 7		
Remote Solutions and Extension Cables				
ArcReach <sup>®</sup> Stick/TIG Remote	301325	For use with ArcReach models only		
Wireless Remote Hand Control	301582			
RHC-14 Hand Control	242211020			
PRHC-14 Hand Control	195511			
Extension Cables		See page 7		
Remote Output Panel Kit	951850	For truck mounted welder/generators. Includes auxiliary power and		
		weld output remote panel		
Trailers and Hitches				
HWY-Mid Frame Trailer	301438	Trailer with lights, fenders and dual hitch. For highway use		
Cable Tree	043826	Trailer-mounted cable holder		
2-In-1 Document/Fire Extinguisher Holder	301236	Stores documents and holds a five-pound fire extinguisher		

Date:

Distributed by:

**Total Quoted Price:** 

