# Big Blue 400 Pro



### Quick **Specs**

#### **Heavy Industrial Applications**

Mechanical contractors Structural steelwork Fabrication Maintenance Repair Rental

#### **Processes**

Stick (SMAW) MIG (GMAW) Flux-cored (FCAW) RMD®\* Pulsed MIG (GMAW-P)\* DC TIG (GTAW) Air carbon arc (CAC-A) Rated: 3/16-inch (4.8 mm) carbons Capable: 1/4-inch (6.4 mm) carbons Output Range DC stick 20-400 A **DC TIG** 20-400 A **FCAW/MIG** 14-40 V

#### Generator Output Rated at 104°F (40°C)

12,000 watts peak, 10,000 watts continuous

Accu-Rated™-Not Inflated **Generator Power** 

\*Available only on ArcReach models.

### **₩** (€

#### The professional welder's choice —

Construction

Pipe welding

designed with the professional in mind, the Big Blue 400 Pro is the best for ease of use, reliability and fuel economy.

### 人いりつける

Kubota V1505 four-cylinder diesel.

MITSUBISHI ENGINE NORTH AMERICA, INC. Mitsubishi S4L2 four-cylinder diesel.



**CATERPILLAR C1.5** three-cylinder diesel.

Heavy-duty low-speed T4F and T4i industrial diesel engines are designed to operate over 10,000 hours before the first basic overhaul. Backed by worldwide support and service.



Remote control of the power source without a cord. See pages 2 and 3.





**Built to last in harsh** industrial environments



New standard for productivity and weld quality



International models available



Easy to add capabilities





Welder/generator is warranted by Miller for three years, parts and labor. Engine is warranted separately by engine manufacturer.



#### Miller Electric Mfg. LLC

An ITW Welding Company 1635 West Spencer Street P.O. Box 1079 Appleton, WI 54912-1079 USA

#### **Equipment Sales US and Canada**

Phone: 866-931-9730 FAX: 800-637-2315

International Phone: 920-735-4554 International FAX: 920-735-4125







### **Big Blue® 400 Pro Features and Controls**

#### Meters display

- Process settings for quick and easy setup
- · Preset and actual amperage

**Simple-to-set controls** require no elaborate procedure — just select process and weld!

Industrial USB port.

Quickly upload the latest software and download machine log files to retrieve



in-depth information such as diagnostics and machine statistics.

Low OCV stick (VRD), when enabled, reduces the open-circuit voltage to 30 volts when the welding power source is not in use, increasing operator safety without compromising arc starts.

Thermal overload protection prevents machine damage if the duty cycle is exceeded or airflow is blocked.



Standard features include adjustable Hot Start,™ output contactor control, automatic idle and 120-volt block heater.



**Arc control** is beneficial when welding with stick and solid wires for easier fine-tuning of tough-to-weld materials and out-of-position applications.

Standard 14-pin receptacle with Auto-Remote Sense™ for simple connection of remote controls and wire feeders.



**10,000** watts of pure generator power. Plug in an extra Miller® inverter-based power source for a second welding arc!



**HD powder coat** with zinc-rich primer protects sheet metal from rust and corrosion.

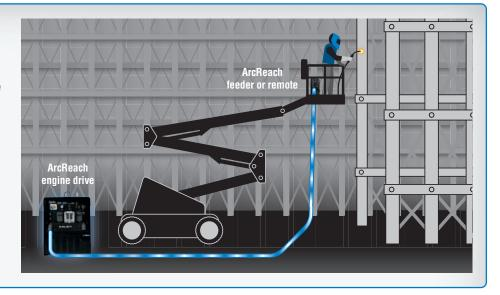
**Quiet operation.** Improves worksite communication.

### **ArcReach® Remote Control Technology**



### Remote control of the power source without a control cord.

An ArcReach system allows you to change weld settings from your ArcReach feeder or remote, saving a trip to the power supply. ArcReach technology uses the existing weld cable to communicate welding control information between the feeder or remote and the power source. This technology eliminates the need for control cords, and their associated problems and costs.





### Big Blue 400 Pro ArcReach Additional Features

#### ArcReach provides remote amperage and voltage control at the weld joint without needing a control cord.



Increased productivity

More arc-on time and reduced exposure to workplace hazards for operators can be realized using ArcReach because less time is spent going back to the welding power supply to set process and arc amperage or voltage.

Auto-Process Select.™ Depending on connected accessory. the system automatically changes to stick or MIG/FCAW (with gas) if electrode positive polarity is detected or TIG or FCAW (no gas) if electrode negative polarity is detected, when ArcReach communication is established between the accessory and the Big Blue 400 Pro — reducing the need to access the power supply.

Automatic return to panel settings. System automatically returns to Big Blue 400 Pro setting when ArcReach communication is terminated. For example, if the Big Blue is set to gouging at 350 amps and an ArcReach feeder is connected, the Big Blue will go to a MIG/FCAW process. If the feeder is disconnected, the Big Blue will go back to its previous setting (gouging at 350 amps).

Less operator fatigue by not needing to move or reposition heavy secondary weld leads bundled with control cords on the jobsite. Control cables are not used.



Improved weld quality

Operator can precisely set arc amperage or voltage at the weld joint and monitor the actual arc voltage and current delivered to the weld using the digital meters on the accessory. This removes guesswork when it comes to adhering to weld procedures.

Remote override of Big Blue 400 Pro. When an ArcReach accessory is connected to a Big Blue the accessory has full control and the Big Blue controls are disabled. While under ArcReach control, process and voltage/amperage adjustments are locked out, preventing accidental changes by personnel other than the welding operator.



Reduced maintenance

Save time by no longer needing to troubleshoot welding system problems that result from damaged control cords. Eliminate costly control cord repairs because control cords are not used.



Improved flexibilty

**Cross platform compatible.** The same ArcReach accessories that work on engine-driven equipment can also be used on select ArcReach-equipped XMT® and Dimension™ power sources.

**Reverse compatible.** ArcReach-equipped power sources work with non-ArcReach accessories; however, the complete ArcReach benefit is only realized with the ArcReach system.

### Big Blue 400 Pro ArcReach System and Accessories

Big Blue 400 Pro ArcReach system (see page 8 for engine drive models/stock numbers), ArcReach SuitCase® 12 feeder with Bernard™ S-Gun™ (951730), ArcReach Stick/TIG Remote (301325), and ArcReach Smart Feeder with Bernard PipeWorx 300-15 MIG gun (951733).

> ArcReach SuitCase 8 and 12 feeders for MIG or flux-cored welding

- · Remote voltage control
- Polarity indication
- Auto-Process Select™



- Remote amperage control
- Arc control for stick
- · Polarity indication
- Auto-Process Select™



### **Specifications** (Subject to change without notice.)





Weld Mode/ Process	Weld Output Range	Weld Output Rated at 100% Duty Cycle at 104°F (40°C)	Max. Open- Circuit Voltage	Generator Power Output Rated at 104°F (40°C)**	Sound Levels at Rated Output, 23 ft. (7 m)	Dimensions	Net Weight (without fuel)***
CC/DC (TIG)	20-400 A	300 A at 32 VDC 350 A at 27 VDC	85 VDC 30 VDC*	12,000 watts peak, 10,000 watts continuous	Kubota Idle: 66 dB (91 Lwa)	H: 32 in. (813 mm)	<b>Kubota</b> 950 lb. (431 kg)
CC/DC (Stick)	20-400 A	400 A at 24 VDC		1-phase, 84/42 A, 120/240 VAC, 60 Hz	Weld: 71.6 dB (96 Lwa)  Mitsubishi  Idlo: 69.7 dB (93 Lwa)	W: 26.25 in. (667 mm) D: 56 in.	Mitsubishi 993 lb. (450 kg)
CV/DC (FCAW/MIG)	14-40 V				Idle: 68.7 dB (93 Lwa) Weld: 72.1 dB (97 Lwa) CAT Idle: 65 dB (90 Lwa) Weld: 71.2 dB (96 Lwa)	(1,422 mm)	CAT 1,010 lb. (458 kg)

<sup>\*</sup>Sense voltage for stick and Lift-Arc™ TIG. \*\*Will operate either 60 Hz or 50/60 Hz power tools, lights, etc. \*\*\*Additional 82 lb. (37 kg) when fuel tank is full.

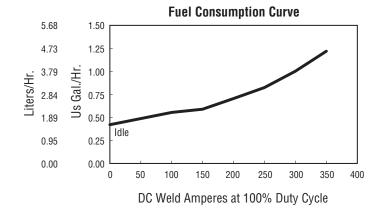
Certified by Canadian Standards Association to both the Canadian and U.S. Standards. Meets NEMA and IEC output ratings.

CAT and Kubota powered international models are [6] approved.

#### Engine Specifications (Engines warranted separately by the engine manufacturer.)

Е	ngine Brand	Features	НР	Туре	Engine Speeds	Capacities	Automatic Engine Shutdown
IISA	Mitsubishi S4L2	EPA Tier 4 Final compliant, includes 120 V block heater	24.7	Four-cylinder, liquid-cooled, industrial diesel	Idle: 1,500 rpm Weld: 1,800 rpm	Fuel: 11.5 gal. (43.5 L) Oil: 5.8 qt. (5.5 L) Coolant: 10 qt. (9.5 L)	Low oil pressure, high coolant temperature, low fuel level
	Kubota V1505	EPA Tier 4 Final compliant, includes 120 V block heater	20.2	Four-cylinder, liquid-cooled, industrial diesel	Idle: 1,500 rpm Weld: 1,800 rpm	Fuel: 11.5 gal. (43.5 L) Oil: 6 qt. (5.7 L) Coolant: 6 qt. (5.7 L)	Low oil pressure, high coolant temperature, low fuel level
l'ful	CATERPILLAR C1.5	EPA Tier 4i compliant, includes 120 V block heater	21.7	Three-cylinder, liquid-cooled, industrial diesel	Idle: 1,500 rpm Weld: 1,800 rpm	Fuel: 11.5 gal. (43.5 L) Oil: 5.9 qt. (5.6 L) Coolant: 6 qt. (5.7 L)	Low oil pressure, high coolant temperature, low fuel level

### **Performance Data**



#### Simultaneous Welding and Power

Weld Amperes	Total Aux. Power Available (Watts)
25 A	10,000
75 A	10,000
125 A	10,000
175 A	9,000
225 A	7,500
300 A	4,500
350 A	1,000

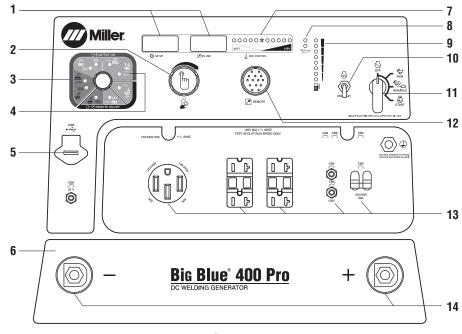


#### **Function Guide**

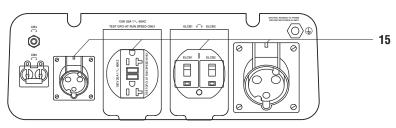
- Self-calibrating digital weld meters with fault code indication display preset or actual weld parameters.
- Pushbutton main control knob used for adjusting amperage/voltage, adjusting arc control, and accessing the service menu.
- 3. LED process indicator. Front panel process selections are illuminated with an LED that identifies the active process. This enables the selected weld process to be seen at a distance from the power source.
- 4. Lift-Arc™ TIG with Auto-Stop™ and Auto-Crater.™
- USB port allows software updates from a USB drive. A summary file of recoded data from the unit will be saved to a USB drive that is inserted.
- **6. Weatherproof Lexan® nameplate** is super durable and resists cracking and fading.
- 7. Adjustable arc control adjusts DIG when process control is in stick mode and adjusts inductance when process control is in FCAW or MIG mode. The amount of DIG determines how much amperage (heat) varies with stick arc length. Inductance determines the "wetness" of the weld puddle.
- 8. Maintenance interval reminder. Yellow and red indicator lights let an operator know when the machine is approaching and finally in need of routine maintenance.
- Fuel indicator gauge. Low fuel shutdown shuts engine off prior to running out of fuel to prevent loss of fuel in the system, and make restarts easy.
- 10. Glow plugs assist in cold weather starting.
- Engine control switch is used to start the engine and then select between auto idle and high speed lock.
- 12. Standard 14-pin receptacle for simple connection of remote controls and wire feeders. Includes Auto Remote Sense™ which automatically switches from panel to remote amperage/voltage (A/V) control with remote connected. Eliminates confusion of a panel/remote switch.
- 13. 50 A, 120/240 V receptacle and 20 A, 120 V GFCI receptacles with circuit breakers

  Note: For matching 240 V plug, order 119172.
- 14. Weld output terminals
- International receptacle panel with 16 A, 240 V receptacle, 20 A 120 V GFCI receptacle and 32 A, 240 V receptacle with circuit breakers

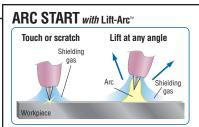
Note: For matching 240 V, 16 A plug, order **255416** and for matching 240 V, 32 A plug, order **255418**.



#### **USA Model**

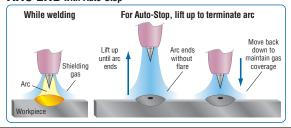


#### **International Model Receptacles**



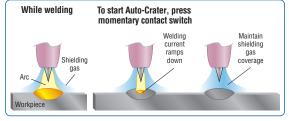
- Reduces or eliminates sticking
- Reduces or eliminates electrode/ work contamination
- · Low open-circuit voltage





- Eliminates need for a remote control
- · Maintains shielding gas coverage
- Eliminates tungsten and workpiece contamination
- Eliminates unwanted arc strikes outside the weld area

#### ARC END with Auto-Crater™



- · Maintains shielding gas coverage
- Eliminates tungsten and workpiece contamination
- Auto-Crater time allows for addition of filler
- Eliminates unwanted arc strikes outside the weld area



#### **Genuine Miller® Accessories**



Female Receptacle



**Full KVA Adapter Cord 300517** Field NEMA 14-50P to NEMA 6-50R. Adapts engine drive 120/240 V plug to common Millermatic® and Spectrum® 240 V plug.



Full KVA Plug Kit 119172 Field 120/240 V, 50 A plug (NEMA 14-50P) to fit full KVA receptacle.



International Plugs Field **255418** 1-phase, 240 V, 32 A plug **255416** 1-phase, 240 V, 16 A plug

Engine Filter Kits 246987 Field. For CAT 253901 Field. For Kubota 252782 Field. For Mitsubishi

Includes all filters required for proper engine maintenance. Oil filter, primary and secondary fuel filter, and primary air filter.



Spark Arrestor (Muffler) Kit 300585 Field Prevents particles from leaving the muffler that could potentially start a fire. Mandatory when

operating on California grasslands, brush, or forest-covered land, and in all national forests. For other areas, check your state and local laws. Meets U.S. Forest Service Standard 5100-1B.



FA-1D Lockable Flame Arrestor Fuel Cap 043947 Field Fuel cap can be padlocked to prevent vandalism. A built-in flame arrestor prevents flames or sparks from entering the fuel tank.



Protective Cover 195301 Field Blue water-resistant cover with Miller logo resists stains and mildew, and protects the finish of your welder.

#### MIG (GMAW) or Flux-cored (FCAW)



SuitCase® 12RC
Wire Feeder 951580
Lightweight and flexible enough to run wires up to .062-inch diameter.
Includes remote voltage control, drive roll kit and Bernard™ BTB Gun 300 A.
See literature M/6.5.



ArcReach® SuitCase® 8
951726 With Bernard™ BTB Gun 300 A
951727 With Bernard™ S-Gun™
951728 With Bernard™ Dura-Flux™ gun
ArcReach® SuitCase® 12
951729 With Bernard™ BTB Gun 300 A
951730 With Bernard™ S-Gun™

**951731** With Bernard™ Dura-Flux™ gun Portable feeder designed to run off of arc voltage. When paired with an ArcReach power source, provides remote control of the power source without a control cord — saving time and money. See literature M/6.55.



ArcReach® Smart Feeder 951733

For use with ArcReach models only (see pages 2 and 3 for more information). Includes drive rolls and Bernard™ PipeWorx 300-15 MIG gun. For MIG, FCAW, and advanced RMD® and pulse processes. See literature M/6.55.

#### MIG (GMAW)/Flux-cored (FCAW) Guns

See Bernard<sup>™</sup> literature SP-BTB for BTB air-cooled MIG guns, and SP-DF for Dura-Flux<sup>™</sup> self-shielded flux-cored guns.



Spoolmatic® 30A Spool Gun 130831 Air-cooled, 200-amp, one-pound spool gun for aluminum and

stainless MIG. See literature M/1.73. Requires WC-24 Control (137549).

#### XR™ Wire Feeders and Guns

Push-pull system designed to handle difficultto-feed soft alloy wires such as aluminum. See literature M/1.7 through M/1.74.

#### AC TIG (GTAW) Welding

The Dynasty 210 power sources can be run off the engine drive's generator to provide two arcs with only one engine.



**Dynasty® 210 Series**For portable AC/DC TIG.
See literature AD/4.81.

#### **Multiple Operator Welding**

The XMT 350 FieldPro and CST 280 power sources can be run off the engine drive's generator to provide two arcs with only one engine.



XMT® 350 FieldPro™ Systems See literature DC/18.96.



CST™ 280 See literature DC/29.55.



### Genuine Miller® Accessories (Continued)

#### **Plasma Cutting**



Spectrum 375 X-TREME and 625 X-TREME shown.

Spectrum® 375 X-TREME™ 907529

See literature PC/9.2.

Spectrum® 625 X-TREME™ 907579

See literature PC/9.6.

Spectrum® 875 907583

See literature PC/9.8.

The Spectrum 375 X-TREME and 625 X-TREME come complete with protective X-CASE™ (not shown).

#### **Stick/TIG Remote Controls**



#### ArcReach® Stick/TIG Remote 301325

When paired with an ArcReach power source, provides remote control of the power source without a cord —

saving time and money. See literature AY/14.5.



#### Wireless Remote Hand Control 300430

For remote current, voltage and contactor control. Receiver plugs directly into the 14-pin receptacle of Miller machine. 300-foot (91.4 m) operating range.

#### Wireless Antenna Kit 300749

Recommended for improved reception.



### RHC-14 Hand Control 242211020

Miniature hand control for remote current, voltage and contactor control. Dimensions: 4 x 4 x 3.25 in. (102 x 102 x 82 mm).

Includes 20-foot (6 m) cord and 14-pin plug.



#### RMS-14 On/Off Control 187208

Momentary-contact switch for contactor control. Rubber-covered pushbutton dome switch ideal for repetitive on-off applications. Includes 26.5-foot (8 m) cord and 14-pin plug.



### RCC-14 Remote Contactor and Current Control 151086

East/west rotary-motion fingertip control attaches to TIG torch using two hook-and-loop fasteners. Includes 26.5-foot (8 m) cord and 14-pin plug.



#### PRHC-14 Hand Control 195511

Complete current or voltage control brings 120 volts GFCI power to work area in a single cord. Housed in a durable, light aluminum case and

includes 125-foot (38 m) cord with plugs.

### Extension Cables for 14-Pin Remote Controls or 24 VAC Wire Feeders

**242208025** 25 ft. (7.6 m) **242208050** 50 ft. (15.2 m) **242208080** 80 ft. (24.4 m)

### Trailers and Hitches (Note: Trailers are shipped unassembled.)



#### HWY-Mid Frame Trailer 301438

1,424-pound (646 kg) capacity highway trailer with welded steel tubing frame, heavy-duty axle with roller bearing hubs and leaf-spring suspension. Includes jack stand, fenders, lights, and dual hitch with 2-inch (50 mm) ball hitch and 3-inch (76 mm) lunette eye.

#### Cable Tree 043826

Provides an area to conveniently wrap weld cables and extension cords.



#### Dual Hitch 301441

Combination 2-inch (50 mm) ball hitch and 3-inch (76 mm) lunette eye in one reversible assembly.

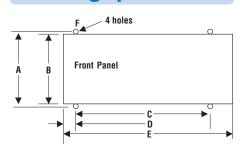


#### 2-In-1 Document/ Fire Extinguisher Holder 301236

Stores documents and holds a 5-pound fire extinguisher.

Note: Holder shown mounted on trailer. Fire extinguisher not included.

### **Mounting Specifications**



- **A.** 27.75 in. (705 mm)
- **B.** 26.25 in. (667 mm)
- **C.** 52.25 in. (1,327 mm)
- **D.** 2 in. (51 mm)
- **E.** 56 in. (1,422 mm)
- F. .562 in. (14 mm) dia.

**Height:** 32 in. (813 mm) **Width:** 26.25 in. (667 mm) **Depth:** 56 in. (1,422 mm)

#### Trailer Specifications (Subject to change without notice.)

Model	Gross Axle Weight Rating	Gross Vehicle Weight Rating	Net Payload	Height of Bed	Road Clearance	Track (Center to center of tires)	Standard Tires (Standard rating or P-size rating)	Dimensions	Net Weight
HWY-Mid	1,605 lb.	1,424 lb.	1,424 lb.	19.5 in.	8 in.	46 in.	ST175/80D-13	Length: 101 in. (2,565 mm)	181 lb.
Frame	(728 kg)	(646 kg)	(646 kg)	(495 mm)	(203 mm)	(1.168 mm)	Load Range C	Width: 55 in. (1.397 mm)*	(82 kg)

<sup>\*</sup>Width at outside of fenders.



## **Ordering Information**

Equipment and Options	Stock No.	Description	Qty.	Price
Big Blue® 400 Pro (USA)	907732 907733	Kubota. USA model Mitsubishi. USA model		
Big Blue® 400 Pro ArcReach® (USA)	907732001 907733001	Kubota. USA model Mitsubishi. USA model		
Big Blue® 400X Pro (Int'I)	907758 907732010 907732011	CAT <b>(CE)</b> . International model Kubota <b>(CE)</b> . International model Kubota <b>(CE)</b> . International model with ArcReach®		
Field Accessories				
Full KVA Adapter Cord	300517	Field		
Full KVA Plug Kit	119172	120/240 V. Field		
International Plugs		Field. See page 5		
Engine Filter Kit	246987 253901 252782	Field. For CAT, includes air, oil and fuel filters Field. For Kubota, includes air, oil and fuel filters Field. For Mitsubishi, includes air, oil and fuel filters		
Spark Arrestor (Muffler) Kit	300585	Field		
FA-1D Lockable Flame Arrestor Fuel Cap	043947	Field		
Protective Cover	195301	Field		
MIG/Flux-cored Welding				
SuitCase® 12RC	951580	With Bernard™ BTB Gun 300 A. See literature M/6.5		
ArcReach® SuitCase® 8	951726 951727 951728	With Bernard <sup>™</sup> BTB Gun 300 A. See literature M/6.55 With Bernard <sup>™</sup> S-Gun <sup>™</sup> With Bernard <sup>™</sup> Dura-Flux <sup>™</sup> gun		
ArcReach® SuitCase® 12	951729 951730 951731	With Bernard™ BTB Gun 300 A. See literature M/6.55 With Bernard™ S-Gun™ With Bernard™ Dura-Flux™ gun		
ArcReach® Smart Feeder	951733	MIG/FCAW/RMD®/pulse feeder with Bernard™ PipeWorx 300-15 MIG gun. Tweco®-style connectors. See literature M/6.55		
MIG (GMAW) and Flux-cored (FCAW) Guns		See Bernard™ literature SP-BTB and SP-DF		
Spoolmatic® 30A Spool Gun	130831	Requires WC-24 Control. See literature M/1.73		
WC-24 Control	137549	See literature M/1.73		
XR™ Wire Feeder Control and Guns		See literature M/1.7 through M/1.74		
TIG Welding		See page 6		
Multiple Operator Welding		See page 6		
Plasma Cutting		See page 7		
Stick/TIG Remote Controls				
ArcReach® Stick/TIG Remote	301325	For use with ArcReach models only		
Wireless Remote Hand Control	300430	Hand control with wireless 300 ft. (91.4 m) operating range		1
Wireless Antenna Kit	300749	Recommended for improved reception	1	1
RHC-14 Hand Control	242211020	Hand control with 20 ft. (6 m) cord		
RMS-14 On/Off Control	187208	Remote contactor control		
RCC-14 Remote Contactor and Current Control	151086	Fingertip control		
PRHC-14 Hand Control	195511	Hand control with 120 V GFCI receptacle, 125 ft. (38 m)		
Extension Cables		See page 7		
Trailers and Hitches				
HWY-Mid Frame	301438	Trailer with lights, fenders and dual hitch. For highway use		
Cable Tree	043826	Trailer-mounted cable holder		
Dual Hitch	301441	Combination 2-inch (50 mm) ball hitch and 3-inch (76 mm) lunette eye in one reversible assembly		
2-In-1 Document/Fire Extinguisher Holder	301236	Stores documents and holds a 5-pound fire extinguisher		

Date: Total Quoted Price:

Distributed by:

