FILTAIR SWX Series

Fume Extractor



Quick **Specs**

Industrial Applications

Schools and Training Facilities Manufacturing and Fabrication Fixed Welding Cells/Stations

Processes

Stick (SMAW) Flux-Cored (FCAW) MIG (GMAW) TIG (GTAW)

Filter Media 490 ft.2 (45.52 m²)

Accu-Rated™ Airflow 875 CFM (413 L/sec.)

Sound Level Approximately 75 dBA at

5 ft. (1.5 m)

Motor Specifications 1 HP, 3450 RPM

Input Power 115 V, 1-Phase, 60 Hz

at approximately 11.9 A

Cabinet H: SWX-D: 29 in. (737 mm)

Dimensions H: SWX-S: 33 in. (838 mm)

> W: 27.25 in. (692 mm) D: 33 in. (838 mm)

Cabinet SWX-D: 130 lb. (59 kg) **Net Weight** SWX-S: 195 lb. (88 kg)

Extraction Arm 8-in. (203 mm) diameter

3-4.5 ft. length Telescopina: Standard: 7-, 10-, or 12-ft. lengths

(2.1, 3 or 3.7 m)





Standard high-efficiency filter designed to capture weld fume



Better suction for a cleaner work space



FilTek™ XL cleanable filters last longer

Have a certified industrial hygienist test the air in your facility to determine equipment requirements and ensure adequate protection from contaminants. Disposable filter (SWX-D) model shown. Self-cleaning filter (SWX-S) model is also available.

See page 7 for optional dual-arm add-on packages.



Fume extractor is warranted for 1 year, parts and labor.



Meets both UL and CSA standards.



Miller Electric Mfg. Co.

An ITW Company 1635 West Spencer Street P.O. Box 1079 Appleton, WI 54912-1079 USA

Equipment Sales US and Canada

Phone: 866-931-9730 FAX: 800-637-2315 International Phone: 920-735-4554 International FAX: 920-735-4125

MillerWelds.com





Specifications (Subject to change without notice.)

Filter Media	Accu-Rated™ Airflow	Extraction Arm Diameter	Sound Level	Motor	Power	Dimensions	Net Weight
490 ft. ² (45.52 m ²)	875 CFM (413 L/sec.)	8 in. (203 mm)	Approximately 74 dBA	1 HP, 3450	115 V, 1-Phase, 60 Hz at	H: SWX-D: 29 in. (737 mm) H: SWX-S: 33 in. (838 mm)	SWX-D Cabinet: 130 lb. (59 kg) SWX-S Cabinet: 195 lb. (88 kg)
			at 5 ft. (1.5 m)	RPM	approximately 11.9 A	W: 27.25 in. (692 mm) D: 33 in. (838 mm)	Blower/Bracket: 95 lb. (43 kg)

System Benefits

SWX Filter Cabinet

Disposable and self-cleaning filter models available.

The disposable filter model works great for light duty and intermittent welding operations. Upgrade to self-cleaning models with high arc on time, extracting from heavy-fume processes, or when welding aluminum or galvanized materials. Self-cleaning models are also recommended for most dual-arm applications.



Self-cleaning model has additional features.

Designed to capture weld fume particles with a cleanable filter and safely deposit them in an integrated particle bin, the self-cleaning model provides unrivaled filtering performance.

One-minute cleaning cycle operates with a push of a button on the control panel.

Latches release a disposal drawer allowing it to slide out to provide easy and convenient access to empty out the collected particles.

Note: Compressed air required to operate cleaning mechanism.



Disposable filter (SWX-D) model



Self-cleaning filter (SWX-S) model

Fume Extraction Blower



Class leading suction power.

High-performance fan generates 1200 CFM and creates an Accu-Rated minimum of 875 CFM extraction at the hood to better capture weld fumes and provide a cleaner environment.



Easy-to-operate, Pre-assembled Extraction Arms

Telescoping arms extend up to 4.5 feet and are ideal for smaller spaces.

Designed to fit small booth spaces used in training centers and educational booths. Telescopes from 3 to 4.5 feet with a wide range of motion to cover all positions.

Standard arms in three different sizes cover larger areas.

Designed to cover larger spaces, the standard extraction arms are available in 7-, 10-, and 12-foot versions. External brackets and adjustments allow air to pass through with less resistance giving you stronger CFM (airflow).







Cleaner Air with FilTek XL Filters

The FilTek XL filter's higher MERV rating means unrivaled filtering performance.

Filters are rated on a MERV scale, which measures filter efficiency based on particle count. MERV ratings range from 1–16, with 16 being the best at filtering small particles—such as those found in weld fumes. The vast majority of weld fumes are less than one micron in diameter, or roughly 1/100th the width of a human hair.



Filters in common air filtration systems often have MERV ratings between 7–11. FilTek XL filters are rated at class-leading MERV 15–16 to capture up to 95 percent of weld fume particulates.

Filter Media Performance Summary

FilTek XL filters have the highest efficiencies and lowest pressure drops to capture better, last longer, and lower operating costs.

See video at MillerWelds.com/filtair

MERV Comparison

Applicable Weld Fume	Particle Size Range Efficiency %2				
MERV Rating Categories¹	0.3 to 1 μm	1 to 3 µm	3 to 10 µm		
10	Not Rated	50-65%	85%		
11	Not Rated	65-80%	85%		
12	Not Rated	80-90%	85%		
13	<75%	90%	90%		
14	75-85%	90%	90%		
15 Miller® FilTek XL	85-95%	90%	90%		
16 Miller® FilTek XL	95%	90%	90%		
Percentage of Weld Fume Particle Size ³	75-95%	15%	10%		

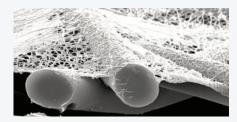
¹American Society of Heating, Refrigeration and Air Conditioning Engineers (ASHRAE) 52.2

Filter Media Type	Weld Fume Capture Efficiency	Pressure Drop	Relative Cost	
Cellulose	Very Low	Low	\$	
Cellulose Blend	Low	Moderate	\$	
Spunbond Polyester	Moderate/high	High	\$\$\$	
Meltblown Composite	High	High	\$\$	
Miller FilTek XL	High	Low	\$\$	


FilTek XL filters provide high efficiencies and low operating pressure to out-filter, outperform, and outlast all the rest.

Not Just Filters - FilTek XL Filters

The FilTek XL filter media design results in extended filter life, higher efficiency and stronger suction, resulting in a cleaner work space and improved weld fume capture. Filter media from FilTek XL high-volume filters are made up of a durable substrate with an engineered fiber designed to capture even the smallest of weld fume particles, while maintaining the highest level of efficiency.



Clean FilTek XL media




Surface loaded FilTek XL media (substrate still clean)



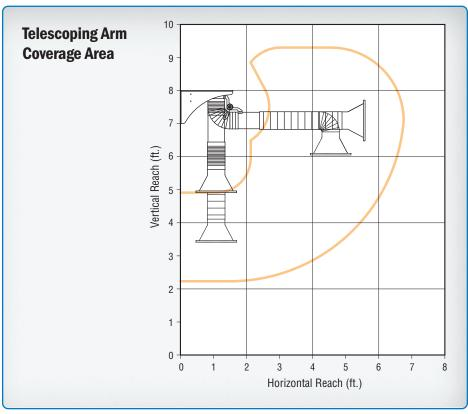
²National Air Filtration Association (NAFA) Guide

³Jenkins, Pierce, Edgar, Particle Size Distribution of GMAW and FCAW

Telescoping Extraction Arm







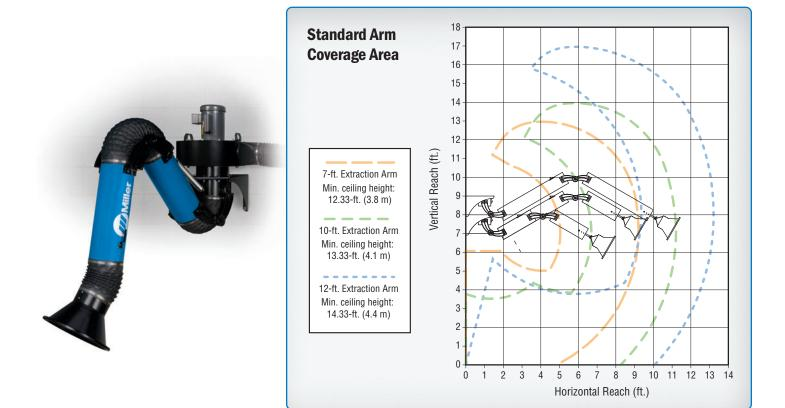


Standard Extraction Arm

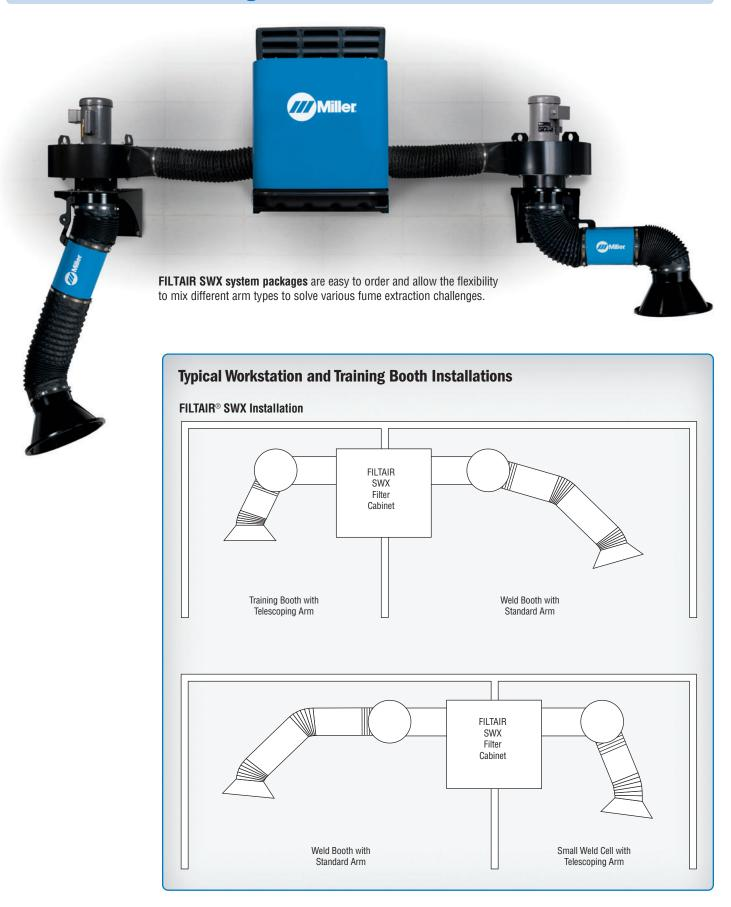


Easy-to-operate standard arm with external adjustments so air can pass through with less airflow resistance, giving you stronger CFM (airflow). It offers reliable and accurate positioning across the full range of motion of the arm, as well as easy adjustment and maintenance to ensure long-lasting operation. Pre-assembled extraction arms are available in 7-, 10- or 12-foot lengths.

Durable belimouth-shaped hood features a convenient 360 degree rotation for unlimited positioning. FILTAIR's extraction hood captures weld fumes at a greater distance from the source than other hood designs. This also means less hood adjustments for longer welds.



Workstations and Training Booths





Packages

Telescoping Arm

Telescoping Arm packages include:


- SWX filter cabinet (choose disposable filter or self-cleaning model)
- · High-efficiency filter
- 115 VAC cleaning control box (self-cleaning model only)
- 115 VAC blower
- 115 VAC on/off control box
- · Mounting bracket for blower/arm
- Flexible duct (7 x 37 in.)
- 8-in. telescoping arm (3-4.5 ft.)

Note: 115 VAC wiring not included.

Telescoping Dual-Arm Add-On package includes:

- 115 VAC blower
- 115 VAC on/off control box
- · Mounting bracket for blower/arm
- Flexible duct (7 x 37 in.)
- · Backdraft dampers
- 8-in. telescoping arm (3-4.5 ft.)

Note: 115 VAC wiring not included.



Standard Arm

Standard Arm package includes:

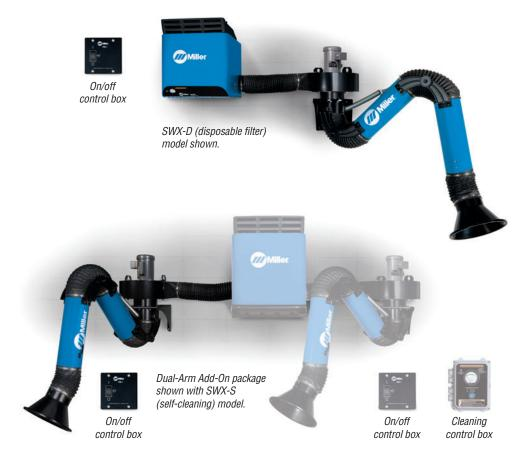
- SWX filter cabinet (choose disposable filter or self-cleaning model)
- High-efficiency filter
- 115 VAC cleaning control box (self-cleaning model only)
- 115 VAC blower
- 115 VAC on/off control box
- · Mounting bracket for blower/arm
- Flexible duct (7 x 37 in.)
- 8-in. standard arm (choice of 7, 10, or 12 ft.)

Note: 115 VAC wiring not included.

Standard Dual-Arm Add-On package includes:

- 115 VAC blower
- 115 VAC on/off control box
- · Mounting bracket for blower/arm
- Flexible duct (7 x 37 in.)
- · Backdraft dampers
- 8-in. standard arm (choice of 7, 10, or 12 ft.)

Note: 115 VAC wiring not included.





Genuine Miller®Accessories



Replacement Filter #300 539 Disposable #300 540 Self-cleaning (shown)



SWX Hood Light with Arc Sensor #300 763 Field The hood light with arc sensor illuminates the welding zone and enables the fume extractor to

start automatically when welding begins.

Ordering Information

Equipment and Options	Stock No.	Description	Qty.	Price
FILTAIR® SWX-D (Disposable Filter) Single-Arm Packages	#951 619	With 3-4.5 ft. telescoping extraction arm		
(Includes SWX-D cabinet, disposable filter, blower,	#951 513	With 7-ft. standard extraction arm		
on/off control box, mounting bracket, duct, and	#951 514	With 10-ft. standard extraction arm		
8-in. arm. 115 VAC wiring NOT included.)	#951 515	With 12-ft. standard extraction arm		
FILTAIR® SWX-S (Self-Cleaning Filter) Single-Arm Packages	#951 620	With 3-4.5 ft. telescoping extraction arm		
(Includes SWX-S cabinet, self-cleaning control box	#951 516	With 7-ft. standard extraction arm		
and filter, blower, on/off control box, mounting bracket,	#951 517	With 10-ft. standard extraction arm		
duct, and 8-in. arm. 115 VAC wiring NOT included.)	#951 518	With 12-ft. standard extraction arm		
FILTAIR® SWX Dual-Arm Add-On Packages	#951 621	With 3-4.5 ft. telescoping extraction arm		
(Includes blower, on/off control box, mounting bracket,	#951 519	With 7-ft. standard extraction arm		
duct, backdraft dampers, and 8-in. arm. 115 VAC	#951 520	With 10-ft. standard extraction arm		
wiring NOT included.)	#951 521	With 12-ft. standard extraction arm		
Base Components				
SWX Cabinet	#300 599	With disposable filter		
(Includes filter and duct)	#300 600	With self-cleaning control box and filter		
FEB-1 Fume Extraction Blower	#300 691	1-horsepower (FEB-1)		
(Includes on/off control box and mounting bracket)				
Telescoping Extraction Arm (Arm only)	#301 237	3-4.5 ft. length, 8-in. diameter		
Standard Extraction Arms (Arm only)	#300 980	SA-W807, 7-ft. length, 8-in. diameter		
	#300 981	SA-W810, 10-ft. length, 8-in. diameter		
	#300 982	SA-W812, 12-ft. length, 8-in. diameter		
Replacement Filters				
Disposable Filter	#300 539			
Self-Cleaning Filter	#300 540			
Accessories				
SWX Hood Light with Arc Sensor	#300 763	Field		

Date: Total Quoted Price:

Please call toll-free 855-FILTAIR (855-345-8247) for information on fume extraction solutions.

Distributed by:

